



# **Industrial Management & Data Systems**

Sustainable supply chain management: a closed-loop network hierarchical approach: MingLang Tseng Ming Lim Wai Peng Wong

#### Article information:

To cite this document:

MingLang Tseng Ming Lim Wai Peng Wong , (2015), "Sustainable supply chain management: a closed-loop network hierarchical approach", Industrial Management & Data Systems, Vol. 115 Iss 3 pp. - Permanent link to this document:

http://dx.doi.org/10.1108/IMDS-10-2014-0319

Downloaded on: 21 March 2015, At: 13:42 (PT)

References: this document contains references to 0 other documents.

To copy this document: permissions@emeraldinsight.com

The fulltext of this document has been downloaded 24 times since 2015\*

#### Users who downloaded this article also downloaded:

Craig R. Carter, P. Liane Easton, (2011), "Sustainable supply chain management: evolution and future directions", International Journal of Physical Distribution & Management, Vol. 41 Iss 1 pp. 46-62 http://dx.doi.org/10.1108/09600031111101420

Alison Ashby, Mike Leat, Melanie Hudson-Smith, (2012), "Making connections: a review of supply chain management and sustainability literature", Supply Chain Management: An International Journal, Vol. 17 lss 5 pp. 497-516 http://dx.doi.org/10.1108/13598541211258573

Stefan Schaltegger, Roger Burritt, (2014),"Measuring and managing sustainability performance of supply chains: Review and sustainability supply chain management framework", Supply Chain Management: An International Journal, Vol. 19 Iss 3 pp. 232-241 http://dx.doi.org/10.1108/SCM-02-2014-0061

Access to this document was granted through an Emerald subscription provided by 468524 []

## **For Authors**

If you would like to write for this, or any other Emerald publication, then please use our Emerald for Authors service information about how to choose which publication to write for and submission guidelines are available for all. Please visit www.emeraldinsight.com/authors for more information.

#### About Emerald www.emeraldinsight.com

Emerald is a global publisher linking research and practice to the benefit of society. The company manages a portfolio of more than 290 journals and over 2,350 books and book series volumes, as well as providing an extensive range of online products and additional customer resources and services.

Emerald is both COUNTER 4 and TRANSFER compliant. The organization is a partner of the Committee on Publication Ethics (COPE) and also works with Portico and the LOCKSS initiative for digital archive preservation.

\*Related content and download information correct at time of download.

# Sustainable supply chain management: a closed-loop network hierarchical approach

Ming-Lang Tseng<sup>a</sup>, Ming Lim<sup>b</sup>, Wai-Peng Wong<sup>c</sup>

<sup>a</sup>Department of Business Administration, Lunghwa University of Science and Technology,

Taiwan

<sup>b</sup>Head Center of supply chain management, the University of Derby, United Kingkom <sup>c</sup>School of Management, Universiti Sains Malaysia, Minden, Penang, Malaysia

#### Structured abstract

**Purpose** – Assessing a measure of sustainable supply chain management(SSCM) performance is currently a key challenge. The literature on SSCM is very limited and performance measures need to have a systematic framework. The recently developed balanced scorecard (BSC) is a measurement system that requires a balanced set of financial and non-financial measures. The purpose of this study was to evaluate the SSCM performance based on four aspects i.e., sustainability, internal operations, learning and growth, and stakeholder.

**Design/methodology/approach** – This paper developed a BSC hierarchical network for SSCM in a close-loop hierarchical structure. A generalized quantitative evaluation model based on the Fuzzy Delphi Method (FDM) and Analytical Network Process (ANP) were then used to consider both the interdependence among measures and the fuzziness of subjective measures in SSCM.

**Findings** – The results of this study indicate that the top-ranking aspect to consider is that of stakeholders, and the top five criteria are green design, corporate sustainability, strategic planning for environmental management, supplier cost-saving initiatives and market share.

**Originality/value** – The main contributions of this study are two-fold. First, this paper provides valuable support for supply chain stakeholders regarding the nature of network hierarchical relations with qualitative and quantitative scales. Second, this paper improves practical performance and enhances management effectiveness for SSCM.

**Keywords** stakeholder theory; balanced scorecard; analytical network process; fuzzy set theory; fuzzy Delphi method (FDM); sustainable supply chain management.

Paper type Research paper

# Sustainable supply chain management: a closed-loop network hierarchical approach

#### 1. Introduction

Sustainable business development has received attention over the last few decades because of the significant focus in the electronic supply chain network on environmental, social and corporate responsibility (Ahi and Searcy, 2013). In addition, the markets and operations have prompted firms to revisit their corporate, business and functional operations and to aim for sustainable supply chain management (SSCM) (Ageron et al., 2012). Recognizing the importance of sustainability in supply chain management, there have been attempts made to develop an evaluation performance framework. An efficient and accurate performance measurement framework can serve as a useful tool that enables management to control, monitor and improve their firms' processes and performance. Hence, Kaplan and Norton (1992; 1996) have proposed a balanced scorecard (BSC) to assess business performance using financial and non-financial indicators. The BSC enables the expression of business performance indicators and thus ensures the framework required for the performance measurement of management functions. Nevertheless, the framework is a multi-hierarchical structure of dependence relations with a close-loop structure for the aspects and criteria of an organization. The existing SSCM literature fails to address these issues for performance assessment (Carter and Rogers, 2008; Seuring et al., 2008; Ageron et al., 2012; Gopalakrishnan et al., 2012; Walker and Jones, 2012; Ahi and Searcy, 2013).

In the literature, sustainability has become a trend, and it enables firms to integrate environmental and social issues into their corporate strategies (Srivastava, 2007). Firms are increasingly aware of the importance of their responsibility toward their stakeholders to address sustainability in their strategic development, and this environmental sustainability is impossible without incorporating SSCM (Preuss, 2005; Bai and Sarkis, 2010). SSCM is characterized by the explicit integration of environmental and social objectives that extend the economic dimension to integrate environmental and social considerations (Tseng, 2013). Carter and Rogers (2008) defined SSCM as the strategic integration and achievement of an organization's social, environmental and economic goals in the systemic coordination of key internal business processes for improving the long-term performance of the individual firm and its supply chains. Gupta and Palsule-Desai (2011) presented a set of SSCM managerial practices that consider environmental impact, value chain and multi-perspectives on the entire product life cycle. However, a comprehensive review of SSCM studies has been presented in several studies (Seuring *et al.*, 2008; Seuring and Müller, 2008; Gupta and Palsule-Desai, 2011; Zailani *et al.*, 2012; Liu *et al.*, 2012; Ahi and Searcy, 2013). The SSCM on

the performance measure is currently unavailable, and thus, a performance approach toward the examination of SSCM is needed.

From a theoretical perspective, the concept of SSCM integrates the environmental, social, and economic aspects that allow an organization to achieve long-term economic viability in supply chain management (Tseng et al., 2008; Kuo et al., 2001; Tseng and Chiu, 2013). It is also a strategic factor for increasing a firm's effectiveness and for better realizing sustainable organizational goals to enhance competitiveness, achieve better customer service and increase profitability. In particular, SSCM includes the movement and storage of sustainable raw materials and green products from the point of origin to a point of sustainable consumption (Brandenburg et al., 2014). The provision of sustainable products that are required by end customers in a supply chain involves the cooperation of interconnected networks, channels and node businesses. From a traditional firm's point of view, the shareholders are the owners of a company, and the firm has a binding fiduciary duty to meet needs and increase value in a supply chain. Even competitors are counted as stakeholders, and their status is derived, in this view, from their capacity to affect the firm and its stakeholders (Donaldson and Preston, 1995; Friedman and Miles, 2002). In lieu of this, most of these firms realize that, in order to evolve, they must develop an efficient and effective sustainable supply chain, which needs to be assessed based on its performance (Tseng and Geng, 2012). Hence, the stakeholder theory and the BSC model are the basic theory and model for this performance evaluation.

In the BSC model, there are four aspects that need to be balanced for SSCM performance measurement; these include sustainability, stakeholders, internal business process, and learning and development (Kaplan and Norton, 1996), and they integrate environmental and social aspects with economic performance. Wu et al. (2010) proposed a corresponding fuzzy scale to evaluate the linguistic preferences within close-loop hierarchical BSC structures that can clearly reflect performance and importance weights. Chen et al. (2011) asserted that the balanced scorecard approach is an effective technique for a hybrid multi-criteria decision making (MCDM) model performance evaluation in order to solve the dependence and feedback problems at a hot spring hotel. Lin et al. (2013) explored and built a BSC structure with fuzzy linguistic preferences for measuring and improving hospital services. The BSC quantitative models are often practically applied in an open-structure framework. In this context, the BSC framework ought to focus on close-loop evaluation in order to fulfill the existing gaps in the SSCM literature (Linton et al., 2007; Matos and Hall, 2007; Miemczyk et al., 2012; Zailani et al., 2012; Abbasi and Nilsson, 2012; Tseng and Chiu, 2013; Zhu et al., 2013; Tseng, 2013). A further understanding of the common and unique SSCM evaluation characteristics is necessary to help further catalyze this study, which offers numerous opportunities to improve firm performance.

Existing studies have informed managers of the interdependence between

environmental and economic systems, but they fall short in explaining how a firm handles the performance criteria of different BSC aspects from a typical case. Few SSCM existing studies have presented an evaluation of qualitative and quantitative information together. For instance, Wu and Pagell (2011) presented theory-building through case studies to balance profitability and environmental sustainability when making supply chain decisions under uncertainty. Lin and Tseng (2014) adapts a hierarchical structure and linguistic preferences to identify the competitive priorities under SSCM. However, the previous studies are ignored the qualitative and quantitative information together. The purpose of this study is to make sense of the complex SSCM environment to address information complexity and uncertainty, and to recommend actions that induce change. Hence, this study proposes a fuzzy set theory to transform linguistics preferences into crisp numbers, the fuzzy Delphi method (FDM), to eliminate the performance criteria under perceptions and the analytical network process (ANP) to resolve the interdependent relationships in a complex environment. Therefore, this study focuses on SSCM in both BSC aspects and practical criteria. The study questions are as follows: 1. What are these criteria? 2. What are the important aspects and criteria as they relate to current SSCM performance practice under uncertainty and interdependent relationships?

SSCM leads to a reduction in resources, material and waste by enabling better resource utilization and plays a significant role in achieving social, environmental, and economic performance; thus, it contributes to the field of sustainable development. Its main contribution is to present and organize the key performance aspects for BSC and the criteria concerning the effects of SSCM on the sustainable supply chain performance of the focal firm. The paper is organized as follows. First, there is a BSC performance evaluation of the role of the BSC framework in SSCM and a review of the literature on the study criteria followed by the development of the SSCM-BSC framework in section 2. Section 3 presents the method and data analysis. Then, data from an expert linguistic preference questionnaire survey of professionals in a focal electronic manufacturing firm are used to examine the answers to the study questions. The data were then analyzed using the fuzzy Delphi method and the fuzzy analytical network process. The results are discussed in section 4. This discussion is a hierarchical model, for which the aspects and criteria are presented in hierarchical and interdependent relationships under the condition of uncertainty. The last section presents the discussion, implications, contributions and limitations, and conclusions.

# 2. Literature Review

In SSCM literatures, non-financial indicators are widely used for operational management. There are two major perspectives: financial indicators for management teams and the view of the SSCM professionals. The BSC measurement models aim to effectively integrate these two perspectives. This section examines the BSC model and corporate with

stakeholders; SSCM development and the aspects and criteria are discussed.

#### 2.1 Balanced scorecard

The BSC is one of the most widely used methods for the performance measurement model. Traditionally, it is used to measure results for the vast majority of organizations, centered exclusively on financial indicators. Currently, it is widely recognized that non-financial and even intangible indicators can also provide valuable information (Leung *et al.*, 2006). However, although there have been many studies that have presented intangible indicators in the BSC model, few BSC models have included considerations of the stakeholders in the traditional model. In lieu of this, combining the BSC aspects and the stakeholders' interests, BSC helps managers to understand dependent relationships and aspects, which can lead to improved decision making and problem solving (Marshall *et al.*, 2010; Houck *et al.*, 2012). Banerjee *et al.* (2003) defined "an environmental stakeholder as individuals or groups that can affect or be affected by the achievement of a firm's environmental goals". Environmental pressures derive from a wide variety of stakeholders, including regulators, community members, suppliers and consumers. This study has modified the customer aspect of the traditional BSC model into the stakeholders' aspects.

Tseng (2010) described the scarcity of literature regarding how the BSC, with dependent and interactive relationships, should be properly implemented under uncertain conditions and proposed an approach that hybridizes the ANP to analyze the dependent aspects, the decision-making trial and evaluation laboratory method to address the interactive criteria, and the fuzzy set theory to evaluate the uncertainty. Houck *et al.* (2012) presented the BSC as a performance measure matrix designed to capture financial and non-financial metrics that provide insight into the critical success factors for an organization, effectively aligning organization strategy to key performance indicators. The BSC has begun and continues to be a resource for performance evaluation of a given firm and its business environment. The evaluation must begin with top management and extend throughout to all employees and, therefore, to the supply chain. Houck *et al.* (2012) modified the traditional BSC evaluation within a firm and added the value chain to create the internal process value. However, the BSC approach has little chance of success because the BSC model is hard to express in closed-loop and network hierarchical relationships.

#### 2.2 Sustainable supply chain management

The term "sustainability" has been interpreted in a variety of ways, ranging from an inter-generational philosophical position to a multi-dimensional term for business management. Early sustainability initiatives tended to focus on environmental issues but, over time, they have increasingly adopted environmental, economic, and social perspective-driven approaches to sustainability. The definition of SSCM is "the set of supply

chain management policies held, actions taken, and relationships formed in response to concerns related to the natural environment and social issues with regard to the design, acquisition, production, distribution, use, reuse, and disposal of the firm's goods and services" (Haake and Seuring, 2009). Zailani et al. (2012) indicated that SSCM has had a positive effect on sustainable supply chain performance, particularly from the economic and social perspective. Few studies have presented this missing alignment for SSCM performance measurement.

Currently, operations, purchasing and supply chain managers are seeing the integration of environmental and social issues, including those embedded in related standards (e.g., ISO 9001 and ISO 14001 etc.), into their daily tasks. In addition, Seuring and Müller (2008) emphasize that there is a need for increasing cooperation along the supply chain, if sustainability goals are to be reached. The stakeholders have their roles in the supply chain to ensure sustainability. Hence, this perspective of SSCM is necessary. In previous studies, Zhu et al. (2008) showed that even though there are significant environmental reasons to motivate closed-loop supply chains, regulatory, competitive and economic pressures also play roles in the adoption and implementation of closed-loop supply chains across industries. Guide and van Wassenhove (2009) also introduced the closed-loop supply chain into design, control and operations to maximize value creation over the entire life cycle of products using the difference between dynamic recovery and the return volumes over time. Tseng et al. (2013) concluded that closed-loop green supply chain management is approximate to real practice and presented that closed-loop concept precises to conclude the green supply chain management. These prior studies have provided the missing link for performance measures and necessary of thinking closed loop in analytical framework.

Nonetheless, only few studies are able to describe the results of the real close-loop supply chain framework. The limited understanding of the SSCM close-loop hierarchical structures has hindered the development of a widely accepted framework that can characterize and categorize the BSC activities of relevant firms. This study aims to integrate the importance and performance scales together and demonstrates this in a close-loop hierarchical structure using the BSC model approach.

#### 2.3 The methods

In SSCM literatures, Wu and Pagell (2011) explored the SSCM decision process to understand how firms handle the interplay of business and environmental needs under environment uncertainty. Lin et al. (2012) proposed a hub-and-spoke integration model to integrate green marketing and SSCM from six dimensions and test the validated integration model. Lin and Tseng (2014) applied interval-valued triangular fuzzy numbers to represent the linguistic preferences and used multi-criteria decision making to assess the hierarchical structure in identifying the ranking of competitive priorities and the tradeoffs of SSCM under

uncertainty. Ahi and Searcy (2015) indicated a lack of agreement on how performance should be measured in SSCM using literature review method and anticipated the analysis and composed framework provide a strong basis for academic and practitioners. There are still many shortages from the previous literatures. For instance, the validated method aspect and criteria selection is still lacking and the nature of hierarchical structure is unaddressed in the analytical process (Leung *et al.*, 2006; Lee *et al.*, 2008; Tseng, 2010; Chen *et al.*, 2011; Hsu *et al.*, 2011). In addition, the performance and importance levels are unaddressed on how to evaluate and integrate together.

Prior studies have combined the BSC approach with MCDM techniques, rare studies in SSCM in environment uncertainty. In a rapidly changing information environment, the evaluation of qualitative information is based on perception preferences, and the sources of these perceptions are typically reluctant to assign exact values to their preferences. These qualitative evaluation measures, a more desirable evaluation tool, are governed by the fuzzy set theory (Ishikawa *et al.*, 1993), which is helpful when dealing with the vagueness of human perception. In particular, the fuzzy set theory addresses the ambiguities involved in the process of linguistic estimation by converting linguistic terms into triangular fuzzy numbers (TFN). Hence, this study considers human perception among different qualitative measures using the TFN approach (Tseng *et al.*, 2009a;b). There many studies have adopted the ANP to perform the interdependence relations for performance measurement.

The ANP is a mathematical theory that can systematically handle a multitude of interdependent relationships (Saaty, 1996). This method has been successfully applied in many industrial fields, for example, the electronics industry (Tseng *et al.*, 2009a,b; Tseng and Geng, 2012), information technology (Lee *et al.*, 2008), the semiconductor and manufacturing industry (Yüksel and Dağdeviren, 2010; Hsu *et al.*, 2011), and the hotel industry (Chen *et al.*, 2011). In addition, SSCM has been studied in various industries such as British Aerospace (Gopalakrishnan *et al.*, 2012), the manufacturing industry (Ageron *et al.*, 2012), and semiconductors (Hsu *et al.*, 2011). Furthermore, Hsu *et al.* (2011) applied FDM and ANP together for their open hierarchical structure framework to enhance competitiveness for sustainable operations. Tseng *et al.* (2013) indicated that the evaluation process should have a closed-loop hierarchical structure and closed-loop framework is more accurate to approach on real status. ANP is necessary to form several pairwise comparisons to select the appropriate measures that are based on the perceptions of the relative important, few of them integrated the importance and performance together.

Most of the studies didn't address how the proposed aspects and criteria to be formed and have eliminated qualitative and quantitative criteria. Hence, this study proposes to apply FDM that employing an expert's perception for criteria elimination in order to enhance the resource efficacy. Hence, FDM is the integration of decision-making with fuzzy logic theory (Murry *et al.*, 1985). TFN is employed to consolidate fragmented expert opinions (Tsai *et al.*,

2010). Ma *et al.* (2011) applied FDM and the Grey Delphi Method to quantify experts' attitudes on regional road safety, urban road safety and highway safety and found FDM to be feasible and practical for the administrative authority of road safety. Kardaras *et al.* (2013) presented FDM to highlight the service features preferred by the customers and to adapt the presentation media and layout. Hence, FDM is used to capture expert knowledge regarding the SSCM selection. Hence, this study proposes a BSC closed-loop networking hierarchical structure for SSCM evaluation

#### 2.4 The SSCM-BSC measures

"There is a causal relationship between the four perspectives of the balanced scorecard approach" (Kaplan and Norton, 1996; Kaplan and Norton, 2004). These causal relations are complex and influence the organization's strategies and are related to its structure. Financial results are the ultimate focus of any business enterprise; learning and growth serve as the foundation. Thus, financial performance can be improved by focusing on learning and growth, internal processes and customers. However, the stakeholders are involved in the sustainable supply chain network. The firm thus has a binding fiduciary duty to put stakeholders' needs first and then to increase value for the firm. The stakeholder view traditionally involves employees, customers, suppliers and other groups. This study proposes a broadening of the stakeholders (Friedman and Miles, 2002) to encompass learning and growth, internal processes, stakeholders and sustainability aspects.

In SSCM, sustainable development and the use of natural resources (fuel, land and water) are considered in the development of a strategic plan, transparent integration, life cycle assessment, and the achievement of an organization's social, environmental and economic goals in the systemic coordination of internal business processes for improving the long-term performance of the individual firm and its supply chains (Gupta and Palsule-Desai, 2011; Kuo et al., 2001; Tseng and Geng, 2012). Preuss (2005) outlines the environmental benefits from their partners in the supply chain, which indicate that the upstream and downstream partners play a key role in supply chain performance and customer satisfaction. Tang and Zhou (2012) observed that the environmental dimension includes the consumption of natural resources and the emission of waste and pollution, while stakeholder aspects are traditionally only related to the customers and supplier. Assessing the literature's usage of sustainability dimensions in the BSC framework in greater detail, e.g., considering which metrics are suitable to represent sustainability factors in formal SSCM and which criteria are used in a holistic SSCM performance framework, would identify what avenues could help further integrate holistic measures and the resulting performance impacts into SSCM.

Usually, the market conditions influence an organization's decision to develop SSCM practices. This influence can be seen at different levels. Customers are aware of their personal environmental impact, and in the name of being environmentally friendly, they are

willing to pay more for green products (Rao, 2002). Lambert *et al.* (2006) wrote that SSCM refers to "the integration of key business processes from end-user through original suppliers, that provides products, services, and information that add value for customers and other stakeholders". Tseng (2013) identified the sustainable production indicators for overhauling the production process to achieve the firm's goal of waste elimination, reduce environmental impact and enable the firm's continuous improvement regarding environmental matters, with great emphasis on green product development in a competitive and sustainable market. Additionally, a green product is characterized by a key rule: it should be designed to close the materials loops to minimize the impact on the environment (Tseng *et al.*, 2013; Wang et al., 2015).

The perspective of sustainable development focuses on the environment, economy, and society. Consequently, a firm typically prioritizes the organization, working towards profit maximization within the ambit of laws and ethics, in an attempt to be socially responsible and responsive to the society. However, profitability is not a major advantage associated with sustainability. For instance, implementing sustainable development (corporate social responsibility, CSR) activities build a good reputation and enhance employees' commitment, morale, and productivity from an internal business process. Moreover, Hodgson (2005) has underlined other crucial benefits of CSR to enhance brand recognition, responsibility to stakeholders and sustainable product brand loyalty. In addition, the management of environmental factors is typically included in collaborative planning monitoring, forecasting and supplier replenishment. Suppliers contribute to performance and play an essential role in the function of a supply chain; thus, suppliers must be carefully evaluated and selected (Tseng et al., 2008). Firms depend on suppliers to enhance their performance and that of the entire supply chain network. Firms stress their sustainability and outsource activities to their suppliers, thus creating values for the customer that is beyond the boundaries of upstream and downstream stakeholders. The firm thus increases its competitive advantage by being proactive with regard to SSCM. In this context, firms have to integrate sustainable practices with supplier management (Linton et al., 2007; Bai and Sarkis, 2010).

Regarding the internal process, this aspect is more on controlling the internal process. Tseng (2009) noted that firms have begun to use environmental, health and safety, and social indicators to improve their environmental practices. A firm's ability to provide a safe environment for its workers is composed of several indicators, including having zero lost workdays due to work-related injuries and illnesses, increasing the rate of employee-suggested improvements in quality, social and environmental health and safety performance, improving employee training on green knowledge, and increasing employee well-being and job satisfaction. Green design is primarily influenced by the fact that green products can be disassembled, reused or recycled for raw materials, are free from hazardous materials, and so on (Tang and Zhou, 2012; Wang et al., 2014). Hence, the green product

aspect signifies the promotion and sale of green products on the basis of understanding customer demands (Tseng et al., 2008).

The learning and growth aspect is an important intangible component of the BSC model. It is related to internal business processes and therefore to stakeholders and sustainability. This aspect serves as a basis for the firm's management. It can be very difficult to achieve effective means to improve the performance of people and internal business processes. Firms have agreed that employee satisfaction is a precondition for overall business success. Tseng *et al.* (2013) showed that firms with satisfied employees usually provide the best customer satisfaction. Hence, there are ways to improve employee satisfaction, employee retention and employee productivity. In a successful organization, the employees are educated and thus have access to product information. This is important to understand in terms of management, for instance, technology improvement, friendly management systems, environmental certificates and so on. Learning and growth success is a source of empowerment for employees, information systems and SSCM organizational alignment (Haake and Seuring, 2009).

As mentioned, the proposed SSCM-BSC framework is integrated from the relevant literature. The business activities, components and characteristics that are found to be associated with this evaluation framework are put forward as BSC model criteria (See Table 1). Table 1 presents the BSC aspects and criteria.

## (INSERT TABLE 1 Here) Table 1. BSC aspects and criteria

#### 3. Method

To determine the evaluation of BSC performance aspects and criteria, the criteria are frequently structured in an evaluation framework with qualitative and quantitative approaches. The proposed methods and proposed solution steps are described below.

#### 3.1 Transformation of the quantitative data

The crisp numbers from the performance measures are characterized by various units that cannot be directly compared. Therefore, crisp values must be normalized to achieve criteria values that are unit-free and therefore comparable. The normalized crisp values of  $C_{ij}$  are calculated using equation (1) (Tseng et al., 2009b).

$$C_{ij} = (c_{ij}^N - \min c_{ij}^N) / (\max c_{ij}^N - \min c_{ij}^N) \ X_{ij} \in (0,1); N = 1,2, \dots n$$
 where  $\max C_{ij}^N = \max\{c_{ij}^1, c_{ij}^2, \dots c_{ij}^N\}$  and  $\min C_{ij}^N = \min\{c_{ij}^1, c_{ij}^2, \dots c_{ij}^N\}$ 

#### 3.2 Fuzzy Delphi method

FDM was proposed by Ishikawa *et al.* (1993) and derived from the traditional Delphi technique and fuzzy set theory. Noorderhaben (1995) applied the FDM to group decision to solve the fuzziness of the common understanding of expert perceptions because the efficiency and quality of questionnaires required improvement. Assuming the value of the significance of no. j element given by no. i experts is  $\tilde{a}=(l_{ij},m_{ij},u_{ij}),\ i=1,2,3,....n;$  j=1,2,3,....m. The weighting  $\tilde{a}_j$  of no. j element is  $\tilde{a}_j=(l_j,m_j,u_j)$ , which  $a_j=min\{l_{ij}\}$ ,  $b_j=(\prod_1^n m_{ij})^{1/n},\ c_j=max\{u_{ij}\}$ . Table 2 displays the linguistic scales and the TFNs for intangible linguistic scales in which the terms are defined (Tseng, 2011).

#### (INSERT Table 2 here) Linguistic scales

Using convex combination method, the H is presented as follows:

$$H = \int (u_{ij}, l_{ij}) = \lambda [u_{ij} + (1 - \lambda)l_{ij}]$$

$$\begin{cases} u_{ij} = u_{ij} - \alpha (u_{ij} - m_{ij}) \\ l_{ij} = l_{ij} - \alpha (m_{ij} - l_{ij}) \end{cases}$$
(2)

The method uses a finite set [0,1] that represents the range of the view, from optimistic to pessimistic, of the specific objects, and Eq. (3) is used to acquire the definite value,  $\tilde{R}_i$ 

$$\tilde{R}_j = \lambda [u_{ij} + (1 - \lambda)l_{ij}] \tag{3}$$

The proper criteria can be screened out from numerous criteria by setting the threshold value ( $\delta$ ). The following rules are applied for the criteria, whether accepted or unaccepted. If  $\tilde{R}_j \geq \delta$ , the no. j criterion is accepted for the evaluation criteria; if  $\tilde{R}_j < \delta$ , then the criterion is not accepted.

#### 3.3 Fuzzy set theory

A fuzzy set  $\tilde{A}$  in a universe of discourse X is characterized by the membership function  $\mu_{\tilde{A}}(x)$  that assigns each element x in X a real number in the interval [0, 1]. The numerical value  $\mu_{\tilde{A}}(x)$  represents the grade of membership of x in  $\tilde{A}$  (Braae & Rutherford, 1978; Wu et al., 2012; Tseng et al., 2008). Table 1 presents the corresponding interval-valued TFNs with linguistic preferences.

Definition. A TFN  $\tilde{a}$  is defined by a triangular  $\tilde{a} = (l, m, u)$  with membership function

$$\mu_{\tilde{A}}(x) = \begin{cases} 0, & x < l \\ (x - l)/(m - l), & m \ge x \ge l \\ (u - x)/(u - m), & m \ge x \ge u \end{cases}$$

$$0, & otherwise$$
(4)

The TFN is based on a three-value judgment: the minimum possible value I, the mean possible value m and the maximum possible value u. The criteria values depend on linguistic preferences.

Let  $M_{ij}$  be the importance weighted value of perspective i and criterion j. The membership function of TFN  $M_{ij} \in S$ . Let  $P_{ij}$  be the performance value of perspective i and criterion j. The membership function of TFN is  $P_{ij} \in T$ .

$$M_{ij}^{n} = (wl_{ij}^{n}, wm_{ij}^{n}, wu_{ij}^{n}), M_{ij} \in S, where \ 0 \le wl_{ij} \le wm_{ij} \le wu_{ij} \le 1$$
 (5)

$$P_{ij}^n = \left(pl_{ij}^n, pm_{ij}^n, pu_{ij}^n\right), M_{ij} \in T, where \ 0 \le pl_{ij} \le pm_{ij} \le pu_{ij} \le 1$$

$$\tag{6}$$

where  $M_{ij}$  are the value of respondents for perspective i and criterion j and the expert weights in the evaluation, respectively. Because the output of the fuzzy system is a fuzzy set, the defuzzification procedure is used to convert the fuzzy results into crisp numbers. The center-of-area yields better results than the mean of maximum. The center-of-area is a simple and practical method for calculating best non-fuzzy performance (BNP) values (Lin et al., 2013). Eqs. (7) and (8) determine the BNP values of the fuzzy weights.

$$BNP_i^w = [(wu_{ij}^n - wl_{ij}^n) + (wm_{ij}^n - wl_{ij}^n)]/3 + wl_{ij}^n, \forall_i$$
 (7)

$$BNP_{i}^{p} = [(pu_{ij}^{n} - pl_{ij}^{n}) + (pm_{ij}^{n} - pl_{ij}^{n})]/3 + pl_{ij}^{n}, \forall_{i}$$
(8)

Lastly, the Final Performance Score (FPS) is calculated with Eqs. (7) and (8). Where n is the number of aspect or criteria.

$$FPS = (\sum BNP_i^w \times BNP_i^p)/n$$
(9)

#### 3.4 Close-loop analytical network process

ANP must satisfy the characteristic of interdependence among the criteria before it can proceed to decision-making (Saaty, 1996). This is a generalization of the analytical hierarchical process (AHP). While the AHP represents a framework with a unidirectional hierarchical AHP relationship, the ANP allows for complex interrelationships among hierarchical levels. The feedback approach replaces hierarchies with networks in which the relationships between levels are not easily represented as higher or lower, dominant or subordinate. Hence, given the problems encountered in reality, a dependent and feedback relationship is usually generated among the evaluation criteria, and such an interdependent relationship usually becomes more complex with a change in the scope and depth of the decision-making problems (Tseng *et al.* 2009a;b). A two-way arrow among different levels of criteria may graphically represent the interdependence in a BSC model. If interdependencies

are present within the same level of analysis, a "looped arc" may be used to represent this interdependence.

Then, the converged, weighted supermatrix  $M^*$  that is based on Eq. (10) is obtained, which allows for gradual convergence of the interdependent relationship to obtain the accurate relative weights among the criteria.

$$M^* = \lim_{k \to \infty} M^k \tag{10}$$

Figure 1 presents the interdependence structure with close-loop and interdependent relationships of the proposed framework. The following descriptions are the equations applied to this approach.

#### (INSERT FIGURE 1 here) BSC performance close-loop network hierarchical structure

To determine the evaluation of aspects and criteria, multiple measures are frequently structured in a BSC evaluation framework with qualitative and quantitative information. The proposed methods and proposed solution steps are described below.

#### 3.5 Proposed approach

This study attempts to apply the FDM and ANP methods to the evaluation of twenty-six criteria for the performance of SSCM. The study objective is to analyze how the proposed methods can be used to rank the aspects and criteria in a close-loop network hierarchical structure. The expert group proposed the following five-step approach for the solution.

- Identify the BSC aspects and criteria and the stakeholders that are involved in this SSCM performance evaluation study. This BSC approach is necessary to form an expert committee for evaluation and to achieve the study objective.
- 2 The BSC aspects and criteria have interdependent relationships and contain qualitative and quantitative information from the SSCM criteria. It is necessary to first transform the quantitative data to a comparable scale, Eq. (1). Because there are many performance criteria gathered from the case firm, the FDM is employed to eliminate some of the criteria based on the expert opinions, using Eqs. (2) and (3). The threshold value is computed for expert validity. Table 2 presented the TFN scales for FDM and linguistic preferences.
- 3 Use Eq. (4) to justify the membership function of TFN, applying Eqs. (5)-(8) to compute the performance and weighting scores. This approach applies the final performance score, calculated by Eq. (9), to integrate perceptions on the performance and importance levels.
- 4 ANP techniques are the most appropriate for this approach. It is necessary to consult a

group of experts to confirm the reliability of information regarding the description of the criteria. The e-vectors are composed of the unweighted supermatrix based on the interdependent and close-loop relationships, as presented in Figure 1.

5 Use Eq. (10) to obtain the result for the normalized unweighted supermatrix from the multiplied result and raise it to limiting powers to acquire a converged supermatrix.

#### 4. Results

This section uses an empirical example from the Taiwanese printed circuit board (PCB) electronics focal firm to demonstrate the proposed hybrid technique in SSCM performance analysis. This section is divided into two subsections: case information and results. To illustrate the utility of the proposed hybrid method, the BSC performance model was applied to the focal firm in SSCM.

#### 4.1 Case information

A Taiwanese electronic manufacturing focal firm wishes to evaluate SSCM performance measurement competencies by initiating a BSC evaluation. This firm is globally ranked in the top five PCB. Hence, this firm is a focal firm that exports products all over the world. This firm has been continuously developing eco-innovative, remarkably sustainable products that consider social, environmental and economic factors in their supply chain in recent years. The BSC model is proposed to enhance competitiveness and fully satisfy market and customer demands by developing a systematic performance evaluation. Because the BSC can take four aspects into consideration, the management sought to conduct a sustainable performance evaluation of the supply chain network. There are difficulties involved in the evaluation due to the fact that the relevant aspects and criteria are hierarchical and interdependent.

The first of these difficulties stems from the fact that the criteria in the ANP model are not quantitative by nature. ANP is a technique that is used to solve MCDM problems for which there is interdependencies among the aspects and criteria that are both qualitative and quantitative descirbed in nature. Therefore, this study proposes this analytical approach—the FDM is intended to satisfy the requirement for expert validity due to there being many indicators from ISO9001 and ISO14001, etc. The ANP performed a SSCM performance evaluation for the hierarchical, close-loop and interdependent relations. An expert team, which contained five professors and six management professionals with extensive experience consulting, was formed for this study. After a long interview with these experts, the expert group was confident that they fully understood what FDM and ANP meant to the analysis of the BSC for the weighting process. Figure 2 illustrates the proposed approach for this study.

#### (INSERT FIGURE 2 here) Proposed approach

#### 4.2 The results

- 1 There are many SSCM criteria due to the stakeholders being involved in this performance evaluation study. This BSC approach uses four aspects. The expert committee is composed of five professors and six management professionals with extensive experience. The initial aspects and criteria are presented. There are four modified BSC aspects and fifty-seven criteria from ISO 9001 and ISO14001, see Table 1.
- The BSC aspects and criteria are composed of qualitative and quantitative information from the aspects and criteria of SSCM. The modified aspects are sustainability, the internal business process, the stakeholders, and learning and growth. This study transposes quantitative data onto a comparable scale using Eq. (1). The performance criteria that are gathered from operations and stakeholders are related. Hence, the FDM is employed to eliminate part of the criteria based on expert opinions; FDM judgment is presented in Table 3 for the initial fifty-seven sets (Criteria 1-57). The threshold value (0.429) is computed. Finally, the twenty-six accepted criteria (NC 1-26) are presented with expert validity.

#### (INSERT TABLE 3 Here) Table 3. The results of Fuzzy Delphi Method

Table 4 presents the importance, performance and final performance score under AS1 and applies Eqs. (5)-(8) to compute the BNP performance and BNP importance weighting scores. The integration of the BNP importance weighting scores is applied using Eq. (9) to derive the FPS. The FPS is calculated to be 0.176, 0.170, 0.175, and 0.180. These data are now ready for the matrix of aspects under AS1.

(INSERT TABLE 4 Here) Table 4. Importance (BNP $_i^w$ ), performance (BNP $_i^p$ ) and final performance score (FPS)

This study repeats the same computational process that was used for AS1 under AS2, AS3, and AS4 to develop the matrix under AS1, which is presented in Table 5. By decomposing the matrix, the Eigen vector and local weights are obtained. The local weights are 0.257, 0.242, 0.247, and 0.254. These numbers are now ready to be entered into the unweighted supermatrix.

(INSERT TABLE 5 Here) Table 5. Matrix of aspects under AS1

4 Moreover, ANP uses a supermatrix to deal with the feedback and interdependence among the aspects and criteria. If no interdependent relationship exists among the criteria, then the pairwise comparison value is 0. If an interdependent feedback relationship exists among the criteria, then such value would no longer be 0 and an unweighted supermatrix M could be obtained. This study has repeated the process for twenty-six criteria in order to compose the closed-loop network hierarchical structure and create the unweighted supermatrix. The e-vectors for each aspect and criterion are entered into the unweighted supermatrix based on the interdependencies and closed-loop relationships, presented in Figure 1. The unweighted supermatrix is presented in Table 6.

#### (INSERT TABLE 6 Here) Table 6. Unweighted supermatrix

If the normalized unweighted supermatrix from the multiplied result is not column stochastic, the decision maker can provide the weights to adjust it into a supermatrix that is column stochastic, raising it to limiting powers using Eq. (10) to acquire a converged weighted supermatrix. The result is presented in Table 7.

#### (INSERT TABLE 7 Here) Table 7. Converged supermatrix

The ranking sequence of the aspects is AS2 Stakeholders-(0.1253), AS3 Internal business process-(0.1252), AS4 Learning and growth- (0.1250), and AS1 Sustainable- (0.1239). The criteria ranking sequence is NC22(0.0.02358), NC10(0.02300), NC6(0.02297), NC16(0.02232), NC1(0.02128), NC8(0.02125), NC18(0.02089), NC25(0.02059), NC5(0.02048), NC4(0.01983), NC12(0.01969), NC13(0.01951), NC21(0.01945), NC2(0.01901), NC15(0.01900), NC20(0.01885), NC7(0.01860), NC26(0.01816), NC17(0.01759), NC19(0.01752), NC9(0.01747), NC11(0.01700), NC14(0.01633), NC24(0.01544), NC23(0.01456), and NC3(0.01513). The top five criteria are 1. Green design (NC22); 2. Corporate sustainability (NC10); 3. Strategic plan for your environmental management (NC6); 4. Supplier cost saving initiatives (NC16); and 5. Market share (NC1).

#### 5. Theoretical and managerial implications

As its main result, this study identified the need to understand stakeholder involvement in making decisions about the use of their resources. This study advances such an understanding of theoretical and managerial implications by considering the stakeholders in the BSC model evaluation.

#### 5.1 Theoretical implications

In real situations, stakeholder groups sometimes resist proposed sustainable resource management due to the belief that the economic performance may decrease. Given the direct effects that key stakeholder groups have over firm activities, supply chain networks need to go beyond current practices to better understand how stakeholders respond to marketing and sustainable raw material sourcing. The stakeholder's approach focuses on how firms can identify, explain and manage stakeholders to achieve desired SSCM outcomes. This is attributed to the current focal firms' performances. Although the existing literature lacks sufficient knowledge regarding SSCM performance measures, which remains a serious limitation, a variety of general theories are available for identifying, categorizing or prioritizing stakeholders for the purpose of managing their SSCM activities (Seuring and Müller, 2008; Gold et al., 2010; Hsu et al., 2011; Liu et al., 2012). This study uses the stakeholder approach as a basis for assessing stakeholder performance because of its ability to focus on four BSC aspects related to stakeholders in the supply chain and sustainability aspects.

These BSC aspects enable managers to explain how and under what circumstances they should respond to various stakeholders. This study uses this stakeholder approach to understand this aspect by incorporating customers' thoughts, supply responsibilities and employee needs; specifically, this study looks at the SSCM from the stakeholder theory and the BSC model, segments the stakeholders into four BSC aspects, and evaluates how the stakeholders have performed in SSCM over the past few years. In the case of an SSCM performance measure, a focal manufacturing firm thought it was adequately meeting the requirements of multiple stakeholders. However, all stakeholders have been implementing sustainable issues for years; thus, the performance approach is needed. In the supply chain network, all stakeholder groups should hold green design, corporate sustainability, strategic planning for environmental management, supplier cost-saving initiatives, and market share as the top five priorities with regard to SSCM performance.

#### 5.2 Managerial implications

Green design aims to develop new and functional products in accordance with the principles of social, economic, and ecological sustainability and to completely eliminate negative environmental impact through skillful, sensitive design. The environmental blueprint of a product is primarily locked-in during the design stage, and environmental design is characterized as a practice that functions in parallel with environmental recycling remanufacturing and product disposal phases. It is also a knowledge-based resource due to its intangible nature. For instance, the talent, creativity and skill are developed and applied to fulfill market demands, and this knowledge subsequently builds competitive advantages for the supply chain stakeholders. In addition, environmentally friendly design aims to

minimize the use of non-renewable resources, effectively manage renewable resources and reduce the volume of toxic emissions (Kuo *et al.*, 2001). Hence, a green design strategy is the best approach to develop a green and profit-oriented supply chain.

Strategic plans for environmental management are technological and managerial resources, as they come under the classification of knowledge-based resources and are considered to be know-how and skills for managing returns. Supply chain members should allocate a functional role dedicated to performance measures to improve the quality of the internal business process and the learning and growth through stakeholder feedback. Resource commitment is associated with green design, supplier cost savings and improved customer satisfaction. Hence, it is advantageous to enhance corporate sustainability over the long-term. This study integrates the firm's perspective of vertical and horizontal integration into their strategic plan, as shown in the proposed model (Kaplan and Norton, 1996; Tseng and Chiu, 2013; Zhu *et al.*, 2013).

Corporate sustainability addresses long-term consumer and employee values by not only creating a green strategy aimed towards the natural environment but also taking into consideration every aspect of how a business operates according to social, cultural, and economic perspectives. A firm can also form a strategy to build a company that fosters longevity through transparency and proper employee skill development that describes business practices built around social and environmental considerations. In addition, the supplier's capability to develop cost-saving initiatives, infrastructure, and Information Technology and Information Systems are essential for firms to better support SSCM. Hence, the application of cleaner production principles with preventive strategies and source-oriented approaches lead to toxic-use reduction and enhanced durability, product service combinations, updatability via software upgrades and manufacturability. Suppliers play an important role in SSCM. For instance, supplier cost-saving initiatives originate from the cost-effective flow of raw materials, in-process inventory, finished goods, and related information from the point of consumption to the point of origin for the purpose of recapturing value or ensuring proper disposal (Tseng et al., 2009a).

Suppliers in a sustainable supply chain network must be carefully evaluated and selected based on their performance. Firms rely on suppliers to increase their supply chain performance. This focus on core competencies and value created for the customer is extended beyond the firms' boundaries to upstream and downstream partners; therefore, this evaluation can create a competitive advantage by enabling increased market shares.

# 6. Conclusions

SSCM is used to extend the responsibility of business organizations, from being reactive with regard to reducing pollution and waste and making other sustainable-related efforts to proactively assuming full responsibility for their products, from the acquisition of raw

materials to the final disposal of the products, from a sustainability point of view. This study focused on developing a hybrid quantitative BSC evaluation model of SSCM using FDM and ANP to assess the final performance score by integrating importance and performance weights. The proposed qualitative criteria are typically inaccurate or uncertain and are used to collect the operations data from the operational process. The real data from the operational process have to be transposed to a comparable scale. The BSC model enables the manager to use linguistic preference with inherent imprecision in the weighting aspects and criteria related to the qualitative criteria by transforming linguistic expressions into crisp values. The TFN represents the linguistic variables in subjective judgments and reduces the evaluators' cognitive burden during the evaluations. A consequence of the representation of uncertainty in the evaluation model formulation is that the results are given in terms of the fuzzy set theory.

There are many performance criteria that could be extracted from the tactical and operational levels. The FDM seeks to eliminate unnecessary criteria in the initial stage. The analytical quantitative and qualitative data utilized in the BSC model are based on the stakeholders. The proposed hybrid method thus overcomes the major difficulty of integrating importance and performance levels based on absolute rather than relative measures of importance, namely, the tendency for all criteria to be used by firms because they appear to have equal importance. By forcing the respondents to rate the most relevant importance and performance criteria of the SSCM and ranking them by order of importance and performance, the proposed FPS method can reduce the bias of the evaluation process. In addition, the ANP method is used to analyze close-loop and network hierarchical structures in real situations.

The results demonstrate the importance of understanding SSCM performance for successful management of a firm's activities. This analysis highlighted the critical criteria that affect SSCM, and it also enhanced the BSC model, while simultaneously considering the stakeholders. These final criteria are taken from the FDM judgment results relative to their evaluation for the SSCM. Subsequently, any analytical recommendation solutions for effective management include the integration of the FPS for the importance and performance levels. If these results can be improved, the current SSCM could be enhanced. In addition, management should focus on improving the strategic plan for environmental management to address issues regarding sustainability and organization learning issues to further improve the performance of SSCM indicators. Understanding the SSCM can guide the focal firm to a more sustainable mode of operation for future generations.

This study does not assume that a perfect, mathematical, multi-criteria decision support method exists, independent of the peculiarities of the studied case. For each type of decision, one or more equally suitable method may exist, which (through understanding and appropriate use) can allow adjustments for alignment with the paradigms on which they are

based, improve business performance, and permit consistent application with a well-evaluated method to the BSC performance with a focal firm. The combination of two or more methods can complement and refine the results by providing consecutive filters. Future research could utilize these concepts and results to develop a detailed practical indicator for SSCM practices.

#### References

- 1. Abbasi, M. and Nilsson, F. (2012), "Themes and challenges in making supply chains environmentally sustainable", *Supply Chain Management: An International Journal*, Vol. 17 No. 5, pp. 517-530.
- Ageron, B., Gunasekaran, A. and Spalanzani, A. (2012), "Sustainable supply management: An empirical study", *International Journal of Production Economics*, Vol. 140 No.1, pp. 168-182.
- 3. Ahi, P. and Searcy, C. (2013), "A comparative literature analysis of definitions for green and sustainable supply chain management", *Journal of Cleaner Production*, Vol. 52 No 1, pp. 329-341.
- 4. Ahi, P. and Searcy, C. (2015), "An analysis of metrics used to measure performance in green and sustainable supply chains", *Journal of Cleaner Production*, Vol. 86 No 1, pp. 360-377.
- 5. Ashby, A., Leat, M. and Hudson-Smith, M. (2012), "Making connections: a review of supply chain management and sustainability literature", *Supply Chain Management: An International Journal*, Vol. 17 No. 5, pp. 497-516.
- Bai, C. and Sarkis, J. (2010), "Integrating sustainability into supplier selection with grey system and rough set methodologies", *International Journal of Production Economics*, Vol. 124 No.1, pp. 252–264.
- 7. Banerjee, S. B., Iyer, S. and Kashyap, R. K. (2003), "Corporate environmentalism: Antecedents and influence of industry type", *Journal of Marketing*, Vol. 67 No.1, pp. 106–122.
- Braae, M. and Rutherford, D. A. (1978), "Fuzzy relations in a control setting", Kybernetes, Vol. 7 No. 3, pp. 185–188.
- 9. Brandenburg M., Govindan, K., Sarkis, J. and Seuring S. (2014), "Quantitative models for Sustainable supply chain management: Developments and directions", *European Journal of Operational Research*, Vol. 233 No. 2, pp. 299-312.
- 10. Carter, C.R. and Rogers, D.S. (2008), "Sustainable supply chain management: toward new theory in logistics management", *International Journal of Physical Distribution and Logistics Management*, Vol. 38 No. 5, pp. 360–387.

- 11. Chen, F.H., Hsu, T.S. and Tzeng, G.H. (2011), "A balanced scorecard approach to establish a performance evaluation and relationship model for hot spring hotels based on a hybrid MCDM model combining DEMATEL and ANP", *International Journal of Hospitality Management*, Vol. 30 No. 4, pp. 908-932.
- 12. Donaldson, T. and Preston, L.E. (1995), "The Stakeholder Theory of the Corporation: Concepts, Evidence, and Implications", *Academy of Management Review*, Vol. 20 No. 1, pp. 65–91.
- 13. Friedman, A.L. and Miles, S. (2002), "Developing Stakeholder Theory", *Journal of Management Studies*, Vol. 39 No. 1, pp. 1–21.
- 14. Gopalakrishnan, K. Yusuf Y.Y., Musa, A., Abubakar, T. and Ambursa, H.M. (2012), "Sustainable supply chain management: A case study of British Aerospace (BAe) Systems", *International Journal of Production Economics*, Vol. 140 No. 1, pp. 193–203.
- 15. Guide, V. D. R. and van Wassenhove, L. N. (2009), "The evolution of closed-loop supply chain research", *Operations Research*, Vol. 57 No. 1, pp. 10–18.
- 16. Gupta, S. and Palsule-Desai, O. (2011), "Sustainable supply chain management: review and research opportunities", *IIMB Management Review*, Vol. 23 No.1, pp. 234–245.
- 17. Haake, H. and Seuring, S. (2009), "Sustainable procurement of minor items exploring limits to sustainability", *Sustainable Development*, Vol. 17 No. 5, pp. 284-294.
- 18. Hodgson, S. (2005), "Corporate social responsibility: it's compelling good business to give something back to Nigerian", *The Guardian*, Vol. 21 No. 15, pp. 9690-9695.
- 19. Houck, M., Speaker, P. J., Fleming, A.S., and Riley R. A. Jr. (2012), "The balanced scorecard: Sustainable performance assessment for forensic laboratories", *Science and Justice*, Vol. 52 No. 4, pp. 209-216.
- 20. Hsu, C.W., Hu, A.H., Chiou, C.Y. and Chen, T.E. (2011), "Using the FDM and ANP to construct a sustainability balanced scorecard for the semiconductor industry", *Expert Systems with Applications*, Vol. 38 No.10, pp. 12891-12899.
- 21. Ishikawa, A., Amagasa, M., Shiga, T., Tomizawa, G., Tatsuta, R. and Mieno, H. (1993), "The max–min Delphi method and fuzzy Delphi method via fuzzy integration", *Fuzzy Sets and Systems*, Vol. 55 No.1, pp. 241–253.
- 22. Kaplan, R. S. and Norton, D. P. (1992), "The balanced scorecard: Measures that drive performance", *Harvard Business Review*, Vol. 70 No.1, pp. 71–79.
- 23. Kaplan, R. and Norton, D. (2004), Strategy Map: Converting Intangible Assets into Tangible Outcomes. Harvard Business School Press, Boston, MA.
- 24. Kaplan, R. and Norton, D. (1996), "Using the balanced scorecard as a strategic management system", *Harvard Business Review*, Vol. 74 No. 1, pp. 75–85.
- 25. Kardaras, D. K., Karakostas B. and Mamakou, X.J. (2013), "Content presentation personalisation and media adaptation in tourism web sites using Fuzzy Delphi Method

- and Fuzzy Cognitive Maps", *Expert Systems with Applications*, Vol. 40 No.1, pp. 2331–2342.
- 26. Kuo, T.C, Huang, S.H. and Zhang, H.C. (2001), "Design for manufacture and design for 'X': concepts, application and perspectives", *Computer and Industrial Engineering*, Vol. 41 No. 1, pp. 241–260.
- 27. Lambert, D.M., Croxton, K.L., Garcia-Dastugue, S.J., Knemeyer, M. and Rogers, D.S. (2006), Supply Chain Management Processes, Partnerships, Performance, 2nd edition. Hartley Press Inc., Jacksonville.
- 28. Lee, A.H.I., Chen, W.C. and Chang, C.J. (2008), "A fuzzy AHP and BSC approach for evaluating performance of IT department in the manufacturing industry in Taiwan", *Expert Systems with Applications*, Vol. 34 No. 3, pp. 96–107.
- 29. Leung, L.C., Lam, K.C. and Cao D. (2006), "Implementing the balanced scorecard using the analytic hierarchy process and the analytic network process", *Journal of the Operational Research Society*, Vol. 57 No. 1, pp. 682–91.
- 30. Lin, Q.L., Liu, L., Liu, H.C. and Wang, D.J. (2013), "Integrating hierarchical balanced scorecard with fuzzy linguistic for evaluating operating room performance in hospitals", *Expert Systems with Applications*, Vol. 40 No. 6, pp. 1917-1924.
- 31. Lin, Y.H. and Tseng, M.L., (2014), "Assessing the competitive priorities within sustainable supply chain management under uncertainty", *Journal of Cleaner Production* (Article in press)
- 32. Linton, J.D., Klassen, R. and Jayaraman, V. (2007), "Sustainable supply chains: an introduction", *Journal of Operations Management*, Vol. 25 No. 6, pp. 1075–1082.
- 33. Liu, S., Kasturiratne, D. and Moizer, J. (2012), "A hub-and-spoke model for multi-dimensional integration of green marketing and sustainable supply chain management", *Industrial Marketing Management*, Vol. 41 No. 4, pp. 581–588.
- 34. Ma, Z., Shao. C., Ma, S. and Ye, Z. (2011), "Constructing road safety performance indicators using Fuzzy Delphi Method and Grey Delphi Method", *Expert Systems with Applications*, Vol. 38 No. 1, pp. 1509–1514.
- 35. Marshall, R. S., Akoorie, M.E.M., Hamann, R. and Sinha, P. (2010), "Environmental practices in the wine industry: An empirical application of the theory of reasoned action and stakeholder theory in the United States and New Zealand", *Journal of World Business*, Vol. 45 No.1, pp. 405–414.
- 36. Matos, S. and Hall, J. (2007), "Integrating sustainable development in the supply chain: the case of life cycle assessment in oil and gas and agricultural biotechnology", *Journal of Operations Management*, Vol. 25 No. 6, pp. 1083–1102.
- 37. Miemczyk, J., Johnsen, T.E. and Macquet, M. (2012), "Sustainable purchasing and supply management: a structured literature review of definitions and measures at the dyad, chain and network levels", *Supply Chain Management: An International Journal*,

- Vol. 17 No. 5, pp. 478-496.
- 38. Murry, T. J., Pipino, L. L. and Gigch, J. P. (1985), "A pilot study of fuzzy set modification of Delphi", *Human Systems Management*, Vol. 5 No.1, pp. 76–80.
- 39. Noorderhaben, N. (1995), Strategic decision making. UK: Addison-Wesley.
- 40. Preuss, L. (2005), "Rhetoric and reality of corporate greening: a view from the supply chain management function", *Business Strategy & the Environment*, Vol. 14 No. 2, pp. 114–139.
- 41. Rao, P. (2002), "Greening supply chain: a new initiative in South East Asia", *International Journal of Operations and Production Management*, Vol. 22 No. 6, pp. 632–655.
- 42. Saaty, T.L. (1996), The analytic network process-decision making with dependence and feedback, RWS Publications, Pittsburgh, PA.
- 43. Seuring, J., Sarkis, J., Muller, M. and Rao, P. (2008), "Sustainability and supply chain management an introduction to the special issue", *Journal of Cleaner Production*, Vol. 16 No. 15, pp. 1545–1551.
- 44. Seuring, S. and Müller M. (2008), "From a literature review to a conceptual framework for sustainable supply chain management", *Journal of Cleaner Production*, Vol. 16 No. 15, pp. 1699–1710.
- 45. Srivastava, S.K. (2007), "Green supply-chain management: a state of the art literature review", *International Journal of Management Review*, Vol. 9 No. 1, pp. 53–80.
- 46. Triantaphyllou, E., and C. Lin, (1996), "Development and Evaluation of Five Fuzzy Multi-Attribute Decision-Making Methods", *Approximate Reasoning*, Vol. 14 No. 4, pp. 281-310.
- 47. Tang, C. S. and Zhou, S. (2012), "Research advances in environmentally and socially sustainable operations", *European Journal of Operational Research*, Vol. 223, pp. 585–594.
- 48. Tsai, H., Chang, C. and Lin, H. (2010), "Fuzzy hierarchy sensitive with Delphi method to evaluate hospital organization performance", *Expert Systems with Applications*, Vol. 37 No.8, pp. 5533–5541.
- 49. Tseng M.L. (2010), "Implementation and performance evaluation using fuzzy network balanced scorecard", *Computers and Education*, Vol. 55 No.1, pp. 188-201.
- 50. Tseng M.L. (2013), "Modeling the sustainable production indicators in linguistic preferences", *Journal of Cleaner Production*, Vol. 40, pp. 46-56.
- 51. Tseng M.L. and Chiu, A.S.F. (2013), "Evaluating firm's green supply chain management in linguistic preferences", *Journal of Cleaner Production*, Vol. 40, pp. 22-31.
- 52. Tseng, M.L., Chiang, J.H. and Lan, W. L. (2009a), "Selection of optimal supplier in supply chain management strategy with analytic network process and choquet integral ", *Computer and Industrial Engineering*, Vol. 57 No. 1, pp. 330-340.

- 53. Tseng, M.L. and Geng, Y. (2012), "Evaluating the green supply chain management using life cycle assessment approach in uncertainty", *WSEAS transactions on Environment Development*, Vol. 8 No. 4, pp. 133-157.
- 54. Tseng, M.L., Divinagracia, L. and Divinagracia, R. (2009b), "Evaluating firm's sustainable production indicators in uncertainty", *Computer and Industrial Engineering*, Vol. 57, pp. 1393-1403.
- 55. Tseng, M.L., Wu, W.W., Lin, Y.H. and Liao, C.H. (2008), "An exploration of relationships between environmental practice and manufacturing performance using the PLS path modeling", *WSEAS transactions on environment and development*, Vol. 4 No. 6, pp. 487-502.
- 56. Tseng, M.L., Chiu, A.S.F., Tan, R.R. and Manalang, A.B. (2013), "Sustainable consumption and production for Asia: Sustainability through green design and practice", *Journal of Cleaner Production*, Vol. 40, No.1, pp. 1-5.
- 57. Walker, H. and Jones, N. (2012), "Sustainable supply chain management across the UK private sector", *Supply Chain Management: An International Journal*, Vol. 17 No.3, pp. 15-28.
- 58. Wu, C. T., Tsai, H. T., Shih, M. H. and Fu, H. H. (2010), "Government performance evaluation using a balanced scorecard with a fuzzy linguistic scale", *Service Industries Journal*, Vol. 30 No. 3, pp. 449–462.
- 59. Wu, Z., Pagell, M., (2011), "Balancing priorities: Decision-making in sustainable supply chain management", *Journal of Operations Management* Vol. 29, pp. 577–590.
- 60. Wang, X, Chan, H.K., and White, L., (2014). "A comprehensive decision support model for the evaluation of eco-designs", *Journal of Operational Research Society* Vol. 65, No.6, pp.917-934.
- 61. Wang, X, Chan, H.K. and Li, D., (2015), "A case study of integrated fuzzy methodology for green product development", *European Journal of Operational Research* Vol. 241, pp.212-223.
- 62. Yüksel, I., and Dağdeviren, M. (2010), "Using the fuzzy analytic network process (ANP) for Balanced Scorecard (BSC): A case study for a manufacturing firm", *Expert Systems with Applications*, Vol. 37 No.2, pp. 1270-1278.
- 63. Zailani, S., Jeyaraman, K., Vengadasan, G. and Premkumar, R. (2012), "Sustainable supply chain management (SSCM) in Malaysia: A survey", *International Journal of Production Economics*, Vol. 140 No.1, pp. 330-340.
- 64. Zhu, Q., Sarkis, J. and Lai, K.H. (2013), "Institutional-based antecedents and performance outcomes of internal and external green supply chain management practices", *Journal of Purchasing and Supply Management*, Vol. 19 No. 2, pp. 106–117.
- 65. Zhu, Q., Sarkis, J., Cordeiro, J.J. and Lai, K. (2008), "Firm-level correlates of emergent green supply chain management practices in the Chinese context",

OMEGA-International Journal of Management Science, Vol. 36 No. 4, pp. 577-591.

# Sustainable supply chain management: a closed-loop network hierarchical approach

## **Tables**

Table 1. The initial set of BSC aspects and criteria

		Criteria							
	C1	Operating expenditures							
	C2	Profit margin							
	<b>C</b> 3	Resource productivity							
	C4	Market share							
S	<b>C</b> 5	Recycling revenues							
Sustainability	C6	Revenues from green products							
ina	<b>C</b> 7	Green image							
bili <del>i</del>	C8	Growth from new services or products							
<	<b>C</b> 9	Recycle/Reuse/Reduce for material saving							
	C10	Encourage customers to participate in protection initiatives.							
	C11	Encourage customers to be environmentally friendly in the property.							
	C12	Strategic planning for your environmental management							
	C13	Reduce carbon emissions							
_	C14	Signing the code of conducts or voluntary initiatives							
	C15	Customer satisfaction							
	C16	Corporate sustainability							
	C17	Health and safety of employee							
	C18	Health and safety of customer							
	C19	Foresee customers' product or service needs							
σ	C20	Employee satisfaction							
Stake	C20 C21	Employee satisfaction Product take back							
Stakehol									
Stakeholder	C21	Product take back							
Stakeholders	C21 C22	Product take back Awards of sustainability							
Stakeholders	C21 C22 C23	Product take back Awards of sustainability Community investment							
Stakeholders	C21 C22 C23 C24	Product take back Awards of sustainability Community investment Supplier environmental standards							
Stakeholders	C21 C22 C23 C24 C25	Product take back Awards of sustainability Community investment Supplier environmental standards Supplier assistance in solving technical problems							
Stakeholders	C21 C22 C23 C24 C25 C26	Product take back Awards of sustainability Community investment Supplier environmental standards Supplier assistance in solving technical problems Supplier ability to respond to quality problems							
Stakeholders	C21 C22 C23 C24 C25 C26 C27	Product take back Awards of sustainability Community investment Supplier environmental standards Supplier assistance in solving technical problems Supplier ability to respond to quality problems Supplier cost saving initiatives							
Stakeholders	C21 C22 C23 C24 C25 C26 C27	Product take back  Awards of sustainability  Community investment  Supplier environmental standards  Supplier assistance in solving technical problems  Supplier ability to respond to quality problems  Supplier cost saving initiatives  Supplier's booking in procedures							
nal busi Stakeholders ness	C21 C22 C23 C24 C25 C26 C27 C28 C29	Product take back  Awards of sustainability  Community investment  Supplier environmental standards  Supplier assistance in solving technical problems  Supplier ability to respond to quality problems  Supplier cost saving initiatives  Supplier's booking in procedures  Evaluates the social impact of the business.							

	C33	Environmental and social standard certified
	C34	Green supply chain management
	C35	Green purchasing
	C36	Water consumption
	C37	Monitoring energy consumption
	C38	Waste volume decreases
	C39	Lost workdays
	C40	Employee accidents
	C41	Greenhouse gas emissions
	C42	Packaging volume decreases
	C43	Green design
	C44	Collaboration support services
	C45	decrease the generation of toxic and hazardous matters
	C46	Corporate social responsibility promotion
	C47	R&D for green technologies
	C48	Environmental information systems
_	C49	Employee volunteer hours
earı	C50	Employee awareness
ning	C51	Employees with disabilities
ano	C52	Total supply chain cycle time
d gr	C53	Proportion of disabilities for management executives
Learning and growth	C54	Environmental certificates
<b>5</b>	C55	Vendor Managed Inventory, Consignment Stock
	C56	Collaborative Planning, Forecasting, and Replenishment with suppliers
	C57	Physical integration of the supplier into the plant

Sources: Rao, 2002; Preuss, 2005; Lambert et al., 2006; Tang and Zhou (2012); Tseng, 2013

Table 2. Triangular fuzzy numbers

·	
Linguistic terms	Linguistic values
(Performance/Importance)	$\tilde{a} = (l, m, u)$
Extreme	(0.75, 1.0, 1.0)
Demonstrated	(0.5, 0.75, 1.0)
Strong	(0.25, 0.5, 0.75)
Moderate	(0, 0.25, 0.5)
Equal	(0, 0, 0.25)

Table 3. The results of Fuzzy Delphi Method

Table 3. The results of Fuzzy Delphi Method									
Criteria	Re-name	1	m	и	1	и	$ ilde{R}_j$	Judgment	
C1		0.000	0.647	1.000	-0.323	0.823	0.323	Unaccepted	
C2		0.000	0.824	1.000	-0.412	0.912	0.412	Unaccepted	
C3		0.000	0.701	1.000	-0.351	0.851	0.351	Unaccepted	
C4	NC1	0.500	0.923	1.000	0.289	0.961	0.586	Accepted	
C5		0.000	0.791	1.000	-0.396	0.896	0.396	Unaccepted	
C6		0.000	0.577	1.000	-0.289	0.789	0.289	Unaccepted	
C7		0.000	0.662	1.000	-0.331	0.831	0.331	Unaccepted	
C8	NC2	0.250	0.837	1.000	-0.044	0.919	0.481	Accepted	
<b>C</b> 9	NC3	0.500	0.785	1.000	0.357	0.893	0.518	Accepted	
C10	NC4	0.500	0.851	1.000	0.324	0.926	0.551	Accepted	
C11	NC5	0.500	0.851	1.000	0.324	0.926	0.551	Accepted	
C12	NC6	0.500	0.923	1.000	0.289	0.961	0.586	Accepted	
C13	NC7	0.500	0.886	1.000	0.307	0.943	0.568	Accepted	
C14	NC8	0.250	0.791	1.000	-0.021	0.896	0.458	Accepted	
C15	NC9	0.250	0.772	1.000	-0.011	0.886	0.449	Accepted	
C16	NC10	0.500	0.818	1.000	0.341	0.909	0.534	Accepted	
C17	NC11	0.500	0.923	1.000	0.289	0.961	0.586	Accepted	
C18	NC12	0.500	0.923	1.000	0.289	0.961	0.586	Accepted	
C19	NC13	0.500	0.818	1.000	0.341	0.909	0.534	Accepted	
C20		0.000	0.495	1.000	-0.248	0.748	0.248	Unaccepted	
C21		0.000	0.601	1.000	-0.301	0.801	0.301	Unaccepted	
C22		0.000	0.718	1.000	-0.359	0.859	0.359	Unaccepted	
C23		0.000	0.760	1.000	-0.380	0.880	0.380	Unaccepted	
C24	NC14	0.500	0.886	1.000	0.307	0.943	0.568	Accepted	
C25		0.000	0.555	1.000	-0.277	0.777	0.277	Unaccepted	
C26	NC15	0.500	0.886	1.000	0.307	0.943	0.568	Accepted	
C27	NC16	0.500	0.961	1.000	0.270	0.980	0.605	Accepted	
C28	NC17	0.250	0.772	1.000	-0.011	0.886	0.449	Accepted	
C29		0.000	0.730	1.000	-0.365	0.865	0.365	Unaccepted	
C30		0.000	0.701	1.000	-0.351	0.851	0.351	Unaccepted	
C31	NC18	0.750	1.000	1.000	0.625	1.000	0.688	Accepted	

C32		0.000	0.577	1.000	-0.289	0.789	0.289	Unaccepted
C33		0.000	0.507	1.000	-0.253	0.753	0.253	Unaccepted
C34		0.000	0.568	1.000	-0.284	0.784	0.284	Unaccepted
C35	NC19	0.500	0.923	1.000	0.289	0.961	0.586	Accepted
C36	NC20	0.500	0.818	1.000	0.341	0.909	0.534	Accepted
C37		0.000	0.701	1.000	-0.351	0.851	0.351	Unaccepted
C38	NC21	0.500	0.923	1.000	0.289	0.961	0.586	Accepted
C39		0.000	0.601	1.000	-0.301	0.801	0.301	Unaccepted
C40		0.000	0.626	1.000	-0.313	0.813	0.313	Unaccepted
C41		0.000	0.760	1.000	-0.380	0.880	0.380	Unaccepted
C42		0.000	0.495	1.000	-0.248	0.748	0.248	Unaccepted
C43	NC22	0.500	0.886	1.000	0.307	0.943	0.568	Accepted
C44		0.000	0.662	1.000	-0.331	0.831	0.331	Unaccepted
C45		0.000	0.718	1.000	-0.359	0.859	0.359	Unaccepted
C46	NC23	0.250	0.804	1.000	-0.027	0.902	0.465	Accepted
C47	NC24	0.500	0.923	1.000	0.289	0.961	0.586	Accepted
C48		0.000	0.636	1.000	-0.318	0.818	0.318	Unaccepted
C49		0.000	0.626	1.000	-0.313	0.813	0.313	Unaccepted
C50		0.000	0.791	1.000	-0.396	0.896	0.396	Unaccepted
C51		0.000	0.701	1.000	-0.351	0.851	0.351	Unaccepted
C52		0.000	0.601	1.000	-0.301	0.801	0.301	Unaccepted
C53		0.000	0.626	1.000	-0.313	0.813	0.313	Unaccepted
C54		0.000	0.701	1.000	-0.351	0.851	0.351	Unaccepted
C55	NC25	0.500	0.785	1.000	0.357	0.893	0.518	Accepted
C56	NC26	0.500	0.961	1.000	0.270	0.980	0.605	Accepted
C57		0.000	0.690	1.000	-0.345	0.845	0.345	Unaccepted

Threshold value = 0.429


Table 4. Importance (BNP $_i^w$ ), performance (BNP $_i^p$ ) and final performance score (FPS)

AS1	Importance			Pe	rformance	$BNP_i^W$	$BNP_i^p$	FPS	
Aspects	1	m	и	1	m	и	DINP <sub>i</sub>	DNP <sub>i</sub>	FP3
As1	0.498	0.743	0.873	0.478	0.635	0.720	0.704	0.611	0.176
As2	0.490	0.735	0.980	0.450	0.563	0.750	0.735	0.588	0.170
As3	0.643	0.888	0.980	0.468	0.603	0.750	0.837	0.607	0.175
As4	0.735	0.980	0.980	0.495	0.630	0.750	0.898	0.625	0.180


Table 5. Matrix of aspects under AS1

(AS1)	AS1	AS2	AS3	AS4	E-vector	Weights
AS1	0.176	0.170	0.175	0.180	0.512	0.257
AS2	0.166	0.160	0.165	0.170	0.483	0.242
AS3	0.169	0.163	0.168	0.173	0.492	0.247
AS4	0.176	0.169	0.175	0.180	0.507	0.254

Notes: C.I. = 0.075; C.R. = 0.066



# Table 6. Unweighted supermatrix



# © Emerald Group Publishing Limited

# Sustainable supply chain management: a closed-loop network hierarchical approach

#### **Figures**

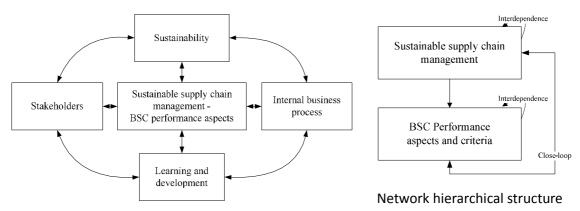


Figure 1. BSC performance close-loop network hierarchical structure

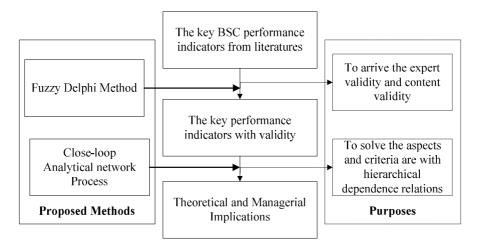


Figure 2. Proposed approach