Contents lists available at ScienceDirect

Construction and Building Materials

journal homepage: www.elsevier.com/locate/conbuildmat

Evaluation of durability of concrete substituted heavyweight waste glass as fine aggregate



AL S

Il Sun Kim^{a,1}, So Yeong Choi^a, Eun Ik Yang^{a,*}

^a Department of Civil Engineering, Gangneung-Wonju National University, 7, Jukheon-gil, Gangneung-si, Gangwon-do 25457, Republic of Korea

HIGHLIGHTS

• Cathode ray tube (CRT) waste glass was recycled as fine aggregate of concrete.

• Durability of concrete containing CRT glass was investigated.

• As the mixing ratio of waste glass increased, durability is better in the concrete.

• This study showed that CRT waste glass can be used as fine aggregate in concrete.

ARTICLE INFO

Article history: Received 12 January 2018 Received in revised form 8 June 2018 Accepted 27 June 2018

Keywords: Heavyweight waste glass Durability Water absorption Freezing and thawing resistance Sulfate attack Chloride ion penetration

ABSTRACT

Concrete is the most widely used construction material, and huge amounts of natural resources are required to manufacture it. With relatively recent rapid industrial development as well as the improvement of people's living standards, the volume of domestic and industrial waste is increasing, and much of this waste is not recycled. Cathode ray tube (CRT) waste glass is an industrial waste material that has been studied by many researchers for use as fine concrete aggregate. As one example of its potential application, nuclear power plants and radioactive waste disposal sites are often located in areas vulnerable to attack by chloride and sulfate, and this may compromise the durability of the concrete structure designed to shield radiation. More durable concrete would therefore be desirable. We studied the durability of concrete mixed with waste glass through the following approach. Waste CRT glass containing heavy metals was recycled as fine aggregate for concrete; the durability of the concrete was investigated by performing freeze-thaw resistance, sulfate attack, and chloride ion penetration measurement. The test results showed that as the mixing ratio of waste glass increased, the freezing and thawing resistance, sulfate attack resistance, and chloride ion penetration resistance were all better in the concrete containing waste glass than in normal concrete. However, the compressive and the flexural strength of the concrete both decreased due to lower adhesion between cement paste and waste glass. In conclusion, it was confirmed that concrete substituted with heavyweight waste glass could be used in radiation shielding structures.

© 2018 Published by Elsevier Ltd.

1. Introduction

Concrete is one of the most widely used construction materials, and it is a fundamental material in nearly all structures. Alternative aggregates are, however, very much needed because aggregate shortages abound due to the exhaustion of natural aggregates and strict environmental restrictions placed on the construction industry. In addition, with rapid industrial development as well as the improvement living standard, the amount of domestic and

* Corresponding author.

industrial waste is increasing. Treatment of such types of waste has become a serious issue, and a globally unified effort is needed to implement technologies for effective waste recycling and resource recirculation.

Against this context, several types of industrial waste are currently being used in the manufacturing of eco-friendly materials, which can replace existing construction materials. Among the various types of industrial waste, glass is considered to be the most suitable substitute as an aggregate due to its physical characteristics and chemical composition [1–3]. Furthermore, previous study has shown that recycled glass may be suitable for use in a wide range of applications, including concrete, bricks, and in highway engineering projects [4–7].



E-mail addresses: iskim@gwnu.ac.kr (I.S. Kim), eiyang@gwnu.ac.kr (E.I. Yang). ¹ First author.

In particular, since 2012, when analog TV broadcasting ended, and systems converted to digital TV broadcasting in South Korea, a large volume of cathode ray tube (CRT) TVs and monitors were discarded and replaced with LCD panels. The amount of electronic waste, including waste CRT glass from CRT TVs and monitors, increased from 910,000 ea. in 2012 to 970,000 ea., and is currently projected to increase to about 10 million ea. in 2020 [8,9]. Just as notable is that most of the old CRT TVs and monitors are not recycled despite the fact that parts, including the CRTs, can be. CRT glass products are classified into panels and funnels, wherein the panels may be reused as glass after washing, but the funnels, containing a large number of heavy metals such as iron and lead, are difficult to treat using conventional recycling technology. Heavyweight waste glass has therefore frequently been illegally dumped or buried in landfills, leading to serious environmental pollution [10]. As a result, it is important to find effective recycling methods for heavyweight waste glass that contains heavy metals. One possible option that has been studied includes applying waste glass as an alternative concrete aggregate [2,10–21], however, studies specifically on the durability of concrete are lacking.

Many of the existing studies involve mortar [11,14,21]. Most studies also used treated waste glass in the form of crushed glass in which heavy metals were removed [15–19]. Such waste glass treatment process is very complicated. In South Korea, a study was conducted to investigate the applicability of heavyweight waste glass crushed solely by a jaw crusher [10,21]. In this paper, heavyweight waste glass was simply crushed by jaw crushers,

and not all of the heavy metal in the waste glass was removed, making it a very simple process.

Heavyweight aggregates can be used in heavyweight concrete, and most of the concrete used in radiation shielding in nuclear power plants and radioactive waste disposal involves heavyweight concrete. Nuclear power plants are mainly located on the coast and are susceptible to attack by chlorides, while radioactive waste disposal plants are often located deep underground and are vulnerable to sulfate attack, so these factors need to be considered. In addition to heavyweight aggregate, many researchers have studied the properties and radiation shielding performance of concrete mixed with lead mine waste, waste marble, recycled aggregate, electric arc furnace slag, ferrochromium slag, barite, and minerals [22–30]. Our research confirms that heavyweight waste glass can be used as a fine aggregate of concrete by previous study [21] and improve radiation shielding performance.

In summary, the development of alternative resources is required due to the depletion of natural resources, and efforts to use industrial wastes as alternative resources are continuing. Much research has been conducted on waste glass, which is an industrial waste, as concrete aggregate, and we conducted this study to apply heavyweight waste glass as an ingredient of radiation shielding concrete. In previous studies, lead mine waste, barite, and so on have been used as aggregate in a radiation shielding concrete, and studies on heavyweight waste glass are insufficient.

Thus, this study was conducted to investigate the durability of concrete prepared using heavyweight waste glass containing

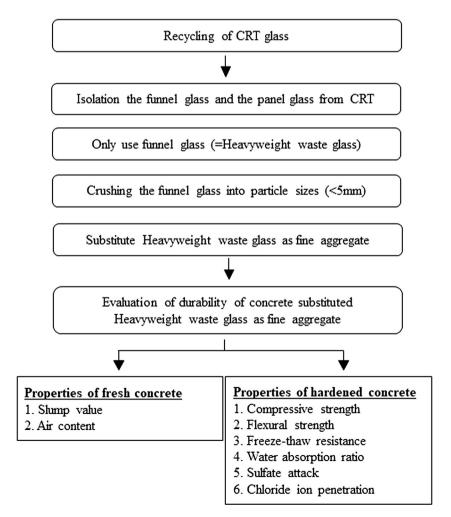


Fig. 1. Research Framework.

heavy metals. Freezing and thawing resistance, permeability resistance, sulfate attack, and chloride ion penetration were compared to quantitatively investigate the effect of heavy waste glass on concrete durability. We also examined whether heavyweight waste glass could be used for concrete shielding structures. An overview of the research framework is illustrated in Fig. 1.

2. Experimental procedures

2.1. Materials

2.1.1. Cement

In this study, Ordinary Portland Cement (OPC) (ASTM C 150 (2007) Type I) [31] was used in all of the mixtures. The physical and chemical compositions of the cement are shown in Table 1.

2.1.2. Aggregate

Crushed gravel was used as a coarse aggregate with a maximum size of 20 mm. The density and absorption ratio of the coarse aggregate was 2.68 g/cm³ and 0.97%, respectively. River sand was used as a fine aggregate with a maximum size of 5 mm. The density and absorption ratio of the fine aggregate was 2.60 g/cm³ and 1.01%, respectively. The material properties of the aggregate are shown in Table 2.

2.1.3. Heavyweight waste glass

The heavyweight waste glass used in this study as an alternative fine aggregate was collected from waste CRT funnels. The composition of the CRT glass produced by domestic individual manufacturers is shown in Fig. 2. There was a slight difference between the manufacturers, but there was no significant difference in the ingredients. The collected waste glass was crushed using a jaw crusher. Only crushed waste glass which passed through a 5 mm sieve was used as fine aggregate. The density of the waste glass was 3.0 g/cm³. The crushed heavyweight waste glass is shown in Fig. 3. The particle size distributions of all fine aggregates used this study are presented in Fig. 4.

2.1.4. Admixture

The admixtures used in this study were an air-entraining agent (A.E.) and a water-reducing agent (W.R.A.) produced by domestic company J. The water-reducing agent was polycarbonate-based.

2.1.5. Experimental variables

The water-to-binder ratio (W/B) was 35%, 45%, and 55%, and the heavyweight waste glass was used as a substitute for fine aggregate at 0%, 50%, and 100%. Test variables and mix proportions of concrete are listed in Tables 3 and 4.

2.2. Test methods

2.2.1. Preparation of specimens

Concrete specimens were prepared in specified sizes according to the durability test items. The specimens for the test of the freezing and thawing resistance and flexural strength were prepared as rectangular columns with a size of $100 \times 100 \times 400$ (mm), while those for the sulfate attack test, the chloride ion penetration test, compressive strength, and water absorption ratio were prepared as cylinders with a size of 0100×200 (mm).

2.2.2. Properties of fresh concrete

To investigate the fresh properties of the concrete, slump value and air content were measured. The slump and air content tests were executed in accordance with ASTM C 143 (2010) [32] and ASTM C 231 (2003) [33], respectively.

Table 2

Material properties of aggregate.

Туре	Density (g/cm ³)	Absorption (%)	F.M.
Fine	2.60	1.01	2.48
Coarse	2.68	0.97	7.01
Waste glass	3.00	0.00	3.34

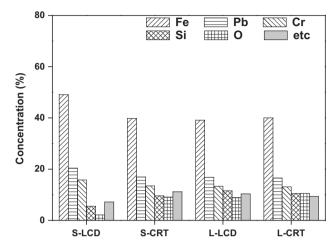


Fig. 2. Composition of waste glass.



Fig. 3. Heavyweight waste glass.

2.2.3. Properties of hardened concrete

Compressive and flexural strength tests were carried out at the curing ages of 7, 28, and 91 days. The compressive strength tests were executed in accordance with ASTM C 39 (2014) [34]. The flexural strength value was measured in accordance with ASTM C 78 (2002) [35].

Table 1

Physical and chemical composition of cement.

Chemical composition	1 (%)					
SiO ₂	Al_2O_3	Fe ₂ O ₃	Cao	MgO	SO ₃	LOI
21.36	5.03	3.31	63.18	2.89	2.30	1.40
Physical properties						
Specific gravity	Blaine (cm ² /g)	Initial setting time (min)	Final setting time (h)	Compressive	e strength (MPa)	
				3 Days	7 Days	28 day
3.15	3750	255	6:30	34	43	53

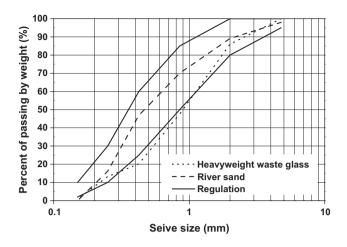


Fig. 4. Grading curve of fine aggregate.

Table 3

Experimental variables.

Conditions	Variables
W/B (%)	35, 45, 55
Heavyweight waste glass substitution ratio (%)	0, 50, 100
Specimen size (mm)	$Ø100 \times 200$ (Compressive strength)
	$\emptyset100 \times 200$ (Water absorption ratio)
	$\emptyset100 \times 200$ (Sulfate attack)
	$\emptyset 100 \times 50$ (Chloride ion penetration)
	$100 \times 100 \times 400$ (Flexural strength)
	$100 \times 100 \times 400$ (Freeze-thaw resistance)
Curing condition	Water curing $(20 \pm 3 \circ C)$
Curing days	7, 28, 91

To investigate the water absorption ratio of the concrete mixed the waste glass, the absorption ratio of the concrete was measured according to ASTM C 642 (2013) [36].

To evaluate the durability soundness, as it depended on the freezing and thawing of the concrete, the specified specimens were a curing age of 14 days. Then, a freezing and thawing test was performed in accordance with ASTM C 666 (Method B) (2015) [37]. The weight and the relative dynamic modulus of elasticity were measured every 30 cycles.

To investigate the resistance of the concrete to sulfate attack, a test was performed in accordance with JSTM C 7401 (1999) [38]. After 28 days of watercuring following demolding, specimens were dipped in a 10% sodium sulfate solution at the curing ages of 28, 56, and 91 days. Then, the compressive strength and the weight change ratio were measured. For evaluation, the results were compared with those for specimens water-cured for the same periods.

Nilsson (ASTM C 1202 (2012)) [39], a chloride ion penetration test was performed by applying a voltage of 30 V for eight hours with a 0.3 M NaOH solution as a positive electrode (+) and a 3% NaCl solution as a negative electrode (-). The specimens were prepared by cutting a cylindrical specimen $\emptyset100\times200~(mm)$ to the size of

Table	4
-------	---

Туре

35-0

35-50

35-100

45-0

45-50

45-100

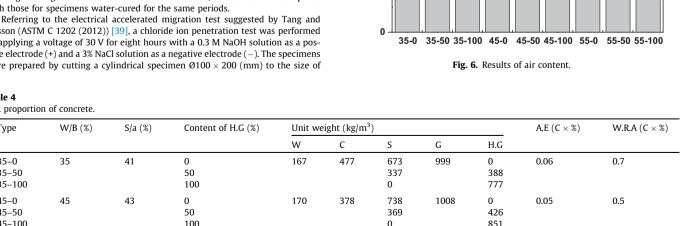
55-0

55-50

55-100

Mix proportion of concrete.

55



315

792

396

0

998

0

457

914

0.01

0.4

173

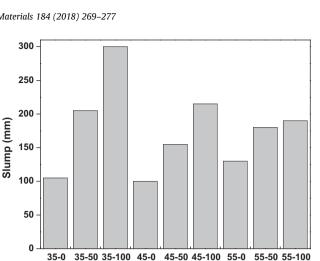
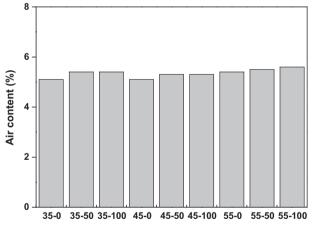


Fig. 5. Results of slump test.

Table 5 Increment ratio of slump value.

Туре	Slump (mm)	Increment slump (mm)	Increment ratio (%)
35-0	105	-	-
35-50	205	100	95.2
35-100	300	195	185.7
45-0	100	_	-
45-50	155	55	55.0
45-100	215	115	115.0
55-0	130	_	-
55-50	180	50	38.5
55-100	190	60	46.2



H.G: Heavyweight waste glass, A.E: Air-entraining agent, W.R.A: Water reducing agent.

0

50

100

45

 000×50 (mm). The test was performed at the ages of 28 and 91 days in watercuring. The chloride penetration depth was measured by a colorimetric method. After splitting the specimen, a 0.1 N AgNO₃ solution was sprayed onto the specimen. Then, the penetration depth was measured and the diffusion coefficient was calculated. The penetration depth was calculated as an average of three specimens.

3. Results and discussion

3.1. Slump value and air content

Fig. 5 shows the results of the concrete slump value depending on the W/B ratio and the waste glass substitution ratio. The slump

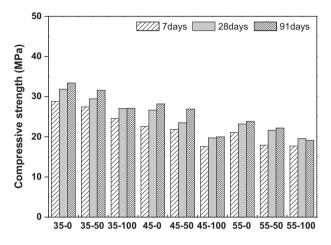


Fig. 7. Compressive strength.

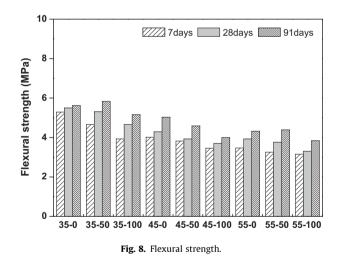


Table 6Reduction ratio of compressive strength.

of the concrete increased as the waste glass substitution ratio increased, regardless of the W/B ratio, and the increment of the slump decreased as the W/B ratio increased. As shown in Table 5, in the case of 100% substitute of waste glass, the slump increment rate of W/B 35% was 185%, but increased the rate of W/B 55% was 46%. Substitution of waste glass could increase slump, especially at low W/B.

In contrast, previous studies conducted by substituting lowdensity waste glass for fine aggregates showed that slump decreased as the waste glass substitution ratio increased [2,4,13,40]. Such a tendency was considered to be related to the density of the waste glass. In the previous aforementioned studies, the density of the waste glass used was similar to or lower than that of sand. However, the density of the waste glass used in this study and in another previous study conducted by mixing CRT waste glass was as high as about 3.0 g/cm³ [19]. Therefore, the high density of waste glass used as fine aggregate may have increased the slump, and the physical properties of the waste glass including smooth surface and low water absorption may also have affected the slump of the concrete [19].

In addition, in this study, an identical amount of admixture was added to both the concrete containing no waste glass and that containing waste glass. Therefore, the specified slump can be could by using a proper amount of admixture in preparing the high-density waste glass concrete.

Fig. 6 shows the air content depending on the waste glass substitution ratio and the W/B ratio. As the waste glass substitution ratio increased, air content increased, but only slightly. The range of the air content was from 5.1% to 5.6%, indicating that the air content was not significantly dependent on the W/B ratio or on the waste glass substitution ratio.

3.2. Compressive strength and flexural strength

Fig. 7 show the results of the compressive strength test with the concrete containing waste glass. The results show that the compressive strength decreased as the waste glass substitution ratio increased. The smooth surface of the waste glass may hinder the adhesion to the cement paste, reducing the compressive strength. Previous studies involving waste glass in cement showed similar results [2,4,15,19,20,40].

Fig. 8 shows the flexural strength of the concrete. Under all conditions, the flexural strength decreased as the waste glass substitution ratio increased, as also shown by previous studies [2,4]. This is why the relatively smooth surface of the waste glass has a lower adhesion to cement paste than it does to sand. Tables 6 and 7 summarize the test results and reduction ratio of compressive and flexural strength. According to test results, when the 100% fine aggregate is substituted by waste glass, the average reduction ratio of compressive and flexural strength was 20% and 15%, respectively.

Туре	7 days		28 days		91 days	
	Compressive Strength (MPa)	Reduction Ratio (%)	Compressive Strength (MPa)	Reduction Ratio (%)	Compressive Strength (MPa)	Reduction Ratio (%)
35-0	28.8	-	31.9	-	33.4	-
35-50	27.4	4.8	29.5	7.5	31.6	5.4
35-100	24.6	14.7	27.1	15.1	27.1	18.9
45-0	22.6	_	26.7	_	28.2	-
45-50	21.9	3.1	23.5	11.8	26.9	4.6
45-100	17.6	22.1	19.7	26.0	20.0	29.1
55-0	21.1	_	23.2	_	23.9	-
55-50	17.9	15.0	21.6	6.7	22.2	7.0
55-100	17.7	16.1	19.6	15.5	19.1	19.8

Table 7

Reduct	tion ratio	of flexural	strength

Type 7 days Flexural Strength (MPa)	7 days	7 days		28 days		91 days	
	Reduction Ratio (%)	Flexural Strength (MPa)	Reduction Ratio (%)	Flexural Strength (MPa)	Reduction Ratio (%		
35-0	5.3	-	5.5	-	5.6	-	
35-50	4.7	11.9	5.3	3.5	5.8	-3.7	
35-100	3.9	25.7	4.7	15.3	5.2	8.2	
45-0	4.0	-	4.3	-	5.0	-	
45-50	3.8	4.7	3.9	8.4	4.6	8.7	
45-100	3.5	13.7	3.7	13.8	4.0	20.5	
55-0	3.5	-	3.9	-	4.3	-	
55-50	3.3	6.1	3.8	4.3	4.4	-1.6	
55-100	3.2	9.2	3.3	16.0	3.8	11.1	

Fig. 9 shows the relationship between the root of compressive strength and the flexural strength of the concretes with heavy-weight waste glass aggregates [30,41]. The relationship between the root of compressive strength and the flexural strength shows a linear correlation of 0.90 or more. Flexural strength was rated at about 74.5–98.7% of the root of compressive strength.

Fig. 10 shows compressive and flexural strength compared with design codes. In general, the flexural strength is in the range of 1/5 to 1/7 of the compressive strength. Therefore, in many countries, a prediction model of flexural strength using compressive strength is proposed. In this study, test results are compared with the

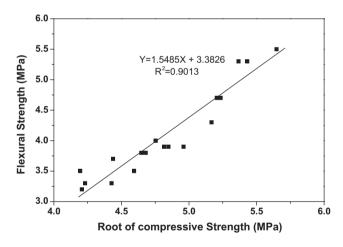


Fig. 9. The relationship between compressive strength and flexural strength.

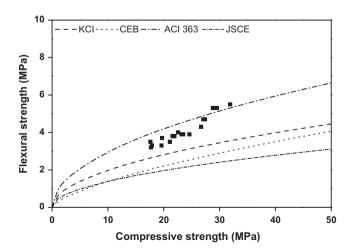


Fig. 10. The relationship between compressive & flexural strength and design codes.

predicted model results of KCI, CEB-FIP, ACI 363, and JSCE model codes [42–45]. As a result of the comparison, the test results were mainly placed between the ACI model and the KCI model. Although the heavyweight waste glass is used as fine aggregate, it is shown that the flexural strength of concrete can be anticipated from compressive strength by the modified model code.

3.3. Freezing and thawing resistance

Figs. 11 and 12 show the results of the freezing and thawing resistance tests of the concrete. The relative dynamic modulus of

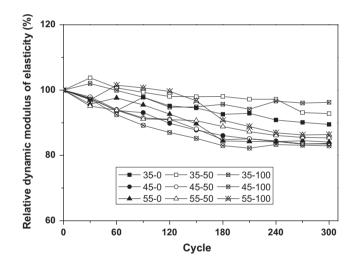


Fig. 11. Relative dynamic modulus of elasticity.

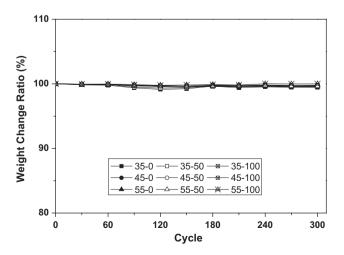


Fig. 12. Weight change ratio.

elasticity of the concrete in a freezing and thawing resistance test of 300 cycles is shown in Fig. 11. The test results show that the relative dynamic modulus of elasticity of the concrete was decreased by the freezing and thawing until 300 cycles under all mixing conditions, but the durability index remained good, ranging from 83 to 96. In other words, waste glass did not significantly affect the freezing and thawing resistance of the concrete. More specifically, the W/B ratio of 0.35 exhibited a durability index of over about 90% under mixed conditions. It can be seen that the effect of freezing and thawing on W/B ratio is larger than that of waste glass. Since waste glass is more impervious than sand and has fewer pores, it can be considered that it is less affected by freezing and thawing than sand. The changes of the weights of the concrete measured at every 30th are were shown in Fig. 12. Under all conditions, concrete had no significant weight change before or after the freezing and thawing and showed excellent durability.

3.4. Water absorption ratio

The water absorption ratio of the concrete was measured to investigate the effect of waste glass substitution on permeability resistance. As shown in Fig. 13, the waste absorption ratio increased as the W/B ratio increased, but decreased as the water glass substitution ratio increased. Waste glass decreased the water absorption ratio, probably because the water absorption ratio of the waste glass is lower than that of sand [46]. In addition, since glass is impermeable, it might contain less moisture than sand. As shown in Table 8, as the W/B ratio and the substitution ratio increased, the water absorption ratio gradually increased. That is, when the waste glass is used as an ingredient in concrete, permeability resistance is improved.

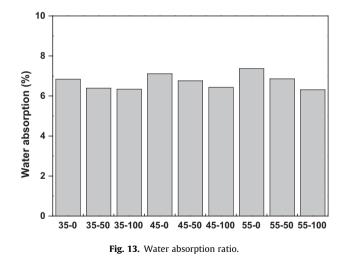


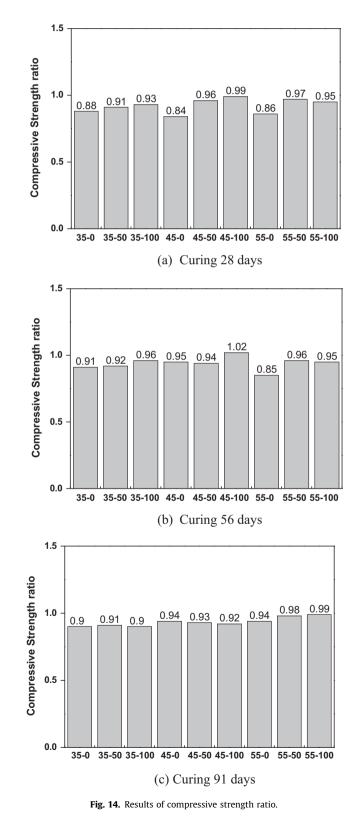
Table	8	

Water absorption and reduction ratio.

Туре	Water absorption ratio (%)	Reduction Ratio (%)
35-0	6.84	-
35-50	6.39	6.6
35-100	6.34	7.3
45-0	7.11	-
45-50	6.76	4.9
45-100	6.43	9.6
55-0	7.37	-
55-50	6.86	6.9
55-100	6.31	14.4

3.5. Sulfate attack

To investigate the sulfate attack resistance of the concrete, the ratio of compressive strength and weight change were measured, with results shown in Figs. 14 and 15, respectively. The compressive strength ratio refers to the ratio of the compressive strength of the concrete dipped in a sulfate solution to that of the concrete



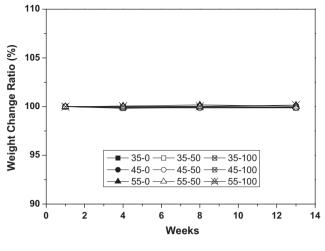


Fig. 15. Weight change ratio.

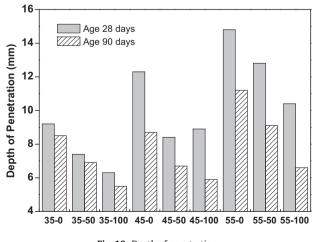
cured in water. A higher compressive strength ratio means a higher resistance to sulfate attack.

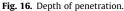
As shown in Fig. 14, comparison of the compressive strength showed that the decrease of the compressive strength was lower in the concrete containing waste glass than in the concrete containing no waste glass. This trend of compressive strength decrease was found in all of the mixing conditions; as the age increased, the difference gradually decreased. As waste glass is relatively denser than sand, the resistance to sulfate increased as the waste glass substitution increased. That is, the substitution of waste glass may have improved the resistance to sulfate attack.

Fig. 15 shows the weight change ratio, depending on the W/B ratio, and the waste glass substitution ratio, of the concrete dipped in a 10% sodium sulfate solution for curing ages of 28, 56, and 91 days. The weight change ratio of the concrete depending on the dipping period showed that the weight was not significantly changed by the sulfate attack in all of the mixing conditions. This indicates that concrete containing waste glass has a high resistance to sulfate, as was also shown by previous studies [2,40].

3.6. Chloride ion penetration

The chloride ion penetration resistance of the concrete, depending on the W/B ratio and the waste glass substitution ratio, is shown in Figs. 16 and 17, respectively. As Fig. 16 shows, the chlo-





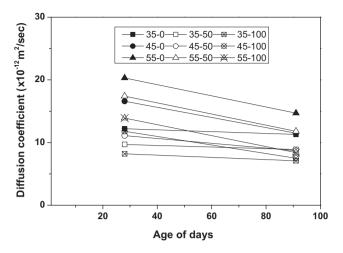


Fig. 17. Diffusion coefficient.

Table 9Reduction ratio of chloride penetration depth.

Туре	Curing 28 days		Curing 91 days	
	Depth of penetration (mm)	Reduction ratio (%)	Depth of penetration (mm)	Reduction ratio (%)
35-0	9.2	-	8.5	-
35-50	7.4	19.6	6.9	18.8
35-100	6.3	31.5	5.5	35.3
45-0	12.3	-	8.7	-
45-50	8.4	31.7	6.7	23.0
45-100	8.9	27.6	5.9	32.2
55-0	14.8	-	11.2	-
55-50	12.8	13.5	9.1	18.8
55-100	10.4	29.7	6.6	41.1

ride ion penetration depth decreased as the waste glass substitution ratio increased in all of the mixing conditions. The chloride ion resistance was further improved by mixing the waste glass at a higher W/B ratio. As shown in Table 9, in the case of 50% substitution of waste glass, the penetration depth reduction was an average of 20%, and in the case of 100% substitution of waste glass, the penetration depth reduction was an average of 36% at a curing of 91 days. The use of waste glass as a substitute for sand can therefore improve chloride penetration resistance [2,13,40].

As shown in Fig. 17, the diffusion coefficient decreased as the waste glass substitution ratio increased at a constant W/B ratio. The results also showed that the diffusion coefficient greatly decreased as the waste glass substitution ratio increased, especially at a high W/B ratio, indicating that the chloride ion penetration resistance was effectively improved. This may have been because of the water impermeability of the waste glass, as well as it having a porosity lower than that of sand. The substitution of the waste glass improved the chloride ion penetration resistance by making the concrete microstructure denser.

4. Conclusions

In this study we evaluated the durability of concrete prepared by substituting heavyweight waste glass for fine aggregates. The following conclusions were obtained from this study.

1) Slump increased as the waste glass substitution ratio increased, but the increment decreased as the W/B ratio increased. Air content slightly increased as the waste glass

substitution ratio increased, but the increase was not significantly dependent on the W/B ratio or on the waste glass substitution ratio.

- 2) Compressive and flexural strength of the concrete decreased as the W/B ratio and the waste glass substitution ratio increased. The decrease of the strength may have been due to decreased adhesion between the waste glass surface and the cement hydrates.
- 3) The freezing and thawing resistance test showed that the weight of the concrete did not significantly change due to freezing and thawing. The ratio of the relative dynamic modulus of elasticity was higher than 80% in all of the mixing conditions, indicating that concrete containing heavyweight glass waste had good freeze-thaw resistance.
- 4) The permeability resistance of the concrete increased as the waste glass substitution ratio increased, because of the low water absorption ratio of the waste glass. Additionally, the heavyweight waste glass content may have improved the sulfate attack resistance of the concrete. Chloride ion penetration resistance is significantly improved when heavyweight waste glass is used as fine aggregate.

It is confirmed that concrete mixes with heavyweight waste glass show excellent durability, thus can be used in radiation shielding structures. The low compressive and flexural strength can be increased by using low W/B ratio and low air content. In subsequent studies, we will evaluate the possibility of concrete containing heavyweight waste glass through a direct shielding performance verification test.

Conflict of interest

None.

Acknowledgments

This work was supported by the Korea Institute of Energy Technology Evaluation and Planning (KETEP) and the Ministry of Trade, Industry & Energy (MOTIE) of the Republic of Korea (No.20171520101680).

References

- C. Shi, K. Zheng, A review on the use of waste glasses in the production of cement and concrete, Resour. Conserv. Recycl. 52 (2007) 234–247.
- [2] H.Y. Wang, A study of the effects of LCD glass sand on the properties of concrete, Waste Manage. (Oxford) 29 (2009) 335–341.
- [3] K.H. Tan, H. Du, Use of waste glass as sand in mortar: Part I fresh, mechanical and durability properties, Cem. Concr. Compos. 35 (2013) 109–117.
- [4] S.B. Park, B.C. Lee, J.H. Kim, Studies on mechanical properties of concrete containing waste glass aggregate, Cem. Concr. Res. 34 (2004) 2181–2189.
- [5] B. Taha, G. Nounu, Properties of concrete contains mixed color waste recycled glass as sand and cement replacement, Constr. Build. Mater. 22 (5) (2008) 713– 720.
- [6] V. Loryuenyong, T. Panyachai, K. Kaewsimork, C. Siritai, Recycled crushed glass in road work applications, Waste Manage. (Oxford) 29 (2009) 2717–2721.
- [7] M.M. Disfani, A. Arulrajah, M.W. Bo, R. Hankour, Recycled crushed glass in road work applications, Waste Manage. (Oxford) 31 (2011) 2341–2351.
- [8] Y.R. Choi, Strategy to Promote Resources Circulation by Commercializing Recycling Technology for Analog Television Master's dissertation, Suwon Ajou university, Department of Environmental Engineering, 2012.
- [9] Y.C. Seo, Recycling Technology Development of CRT Glass Waste, Ministry of Environment in South Korea, 2014.
- [10] S.Y. Choi, Y.S. Choi, M.S. Won, E.I. Yang, Evaluation on the applicability of heavy weight waste glass as fine aggregate of shielding concrete, J. Korea Inst. Struct. Maint. Insp. 19 (4) (2015) 101–108.
- [11] S.B. Park, B.C. Lee, Studies on expansion properties in mortar containing waste glass and fibers, Cem. Concr. Res. 34 (7) (2004) 1145–1152.
- [12] Z.Z. Ismail, E.A. AL-Hashmi, Recycling of waste glass as a partial replacement for fine aggregate in concrete, Waste Manage. (Oxford) 29 (2009) 655–659.
- [13] S.C. Kou, C.S. Poon, Properties of self-compacting concrete prepared with recycled glass aggregate, Cem. Concr. Compos. 31 (2) (2009) 107–113.

- [14] T.C. Ling, C.S. Poon, Utilization of recycled glass derived from cathode ray tube glass as fine aggregate in cement mortar, J. Hazard. Mater. 192 (2) (2011) 451– 456.
- [15] T.C. Ling, C.S. Poon, Feasible use of recycled CRT funnel glass as heavyweight fine aggregate in barite concrete, J. Cleaner Prod. 33 (2012) 42–49.
- [16] T.C. Ling, C.S. Poon, Development of a method for recycling of CRT funnel glass, Environ. Technol. 33 (220) (2012) 2531–2537.
- [17] S. De Castro, J. De Brito, Evaluation of the durability of concrete made with crushed glass aggregate, J. Cleaner Prod. 41 (2013) 7–14.
- [18] C.T. Lee, Production of alumino-borosilicate foamed glass body from waste LCD glass, J. Ind. Eng. Chem. 19 (6) (2013) 1916–1925.
- [19] H. Zhao, C.S. Poon, T.C. Ling, Utilizing recycled cathode ray tube funnel glass sand as river sand replacement in the high-density concrete, J. Cleaner Prod. 51 (2013) 184–190.
- [20] T.C. Ling, C.S. Poon, Use of recycled CRT funnel glass as fine aggregate in drymixed concrete paving blocks, J. Cleaner Prod. 68 (2014) 209–215.
- [21] S.Y. Choi, Y.S. Choi, E.I. Yang, Effects of heavy weight waste glass recycled as fine aggregate on the mechanical properties of mortar specimens, Ann. Nucl. Energy 99 (2017) 372–382.
- [22] I. Akkurt, H. Akyildirim, B. Mavi, S. Kilincarslan, C. Basyigit, Radiation shielding of concrete containing zeolite, Radiat. Meas. 45 (2010) 827–830.
- [23] M. Cullu, H. Ertas, Determination of the effect of lead mine waste aggregate on some concrete properties and radiation shielding, Constr. Build. Mater. 125 (2016) 625–1363.
- [24] W. Gallala, Y. Hayouni, M.E. Gaied, M. Fusco, J. Alsaied, K. Bailey, M. Bourham, Mechanical and radiation shielding properties of mortars with additive fine aggregate mine waste, Ann. Nucl. Energy 101 (2017) 600–606.
- [25] D.H. Han, W.J. Kim, S.K. Lee, H.Y. Kim, P. Romero, Assessment of gamma radiation shielding properties of concrete containers containing recycled coarse aggregates, Constr. Build. Mater. 163 (2018) 122–138.
- [26] M. Maslehuddin, A.A. Naqvi, M. Ibrahim, Z. Kalakada, Radiation shielding properties of concrete with electric arc furnace slag aggregates and steel shots, Ann. Nucl. Energy 53 (2013) 192–196.
- [27] I. Akkurt, H. Akyildirim, S. Kilincarslan, C. Basyigit, Photon attenuation coefficients of concrete includes barite in different rate, Ann. Nucl. Energy 37 (2010) 910–914.
- [28] I. Akkurt, C. Basyigit, S. Kilincarslan, B. Mavi, A. Akkurt, Radiation shielding of concretes containing different aggregates, Cem. Concr. Compos. 28 (2006) 153–157.
- [29] O. Gencel, F. Koksal, C. Ozel, W. Brostow, Combined effects of fly ash and waste ferrochromium on properties of concrete, Constr. Build. Mater. 29 (2012) 633– 640.
- [30] O. Gencel, C. Ozel, F. Koksal, E. Erdogmus, G. Martinez-Barrera, W. Brostow, Properties of concrete paving blocks made with waste marble, J. Cleaner Prod. 21 (2012) 62–70.
- [31] ASTM C 150, Standard Specification for Portland Cement, American Society of Testing Materials, Washington, USA, 2007.
- [32] ASTM C 143, Standard Test Method for Slump of Hydraulic-cement Concrete, American Society of Testing Materials, Washington, USA, 2010.
- [33] ASTM C 231, Standard Test Method for Air Content of Freshly Mixed by the Pressure Method, American Society of Testing Materials, Washington, USA, 2003.
- [34] ASTM C 39, Standard Test Method for Compressive Strength of Cylindrical Concrete Specimens, American Society of Testing Materials, Washington, USA, 2014.
- [35] ASTM C 78, Standard Test Method For flexural Strength of Concrete (Using Simple Beam with Third-point Loading), American Society of Testing Materials, Washington, USA, 2002.
- [36] ASTM C 642, Standard Test Method for Density, Absorption, and Voids in Hardened Concrete, American Society of Testing Materials, Washington, USA, 2013.
- [37] ASTM C 666, Standard Test Method for Resistance of Concrete to Rapid Freezing and Thawing, American Society of Testing Materials, Washington, USA, 2015.
- [38] JSTM C 7401, Method of Test for Chemical Resistance of Concrete in Aggressive Solution, Japanese Industrial Standard, Japan, 1999.
- [39] ASTM C 1202, Standard Test Method for Electrical Indication of Concrete's Ability to Resist Chloride Ion Penetration, American Society of Testing Materials, Washington, USA, 2012.
- [40] H.Y. Wang, H.H. Zeng, J.Y. Wu, A study on the macro and micro properties of concrete with LCD glass, Constr. Build. Mater. 50 (2014) 664–670.
- [41] Y.M. Kim, S.Y. Choi, I.S. Kim, E.I. Yang, A study on the mechanical properties of concrete using electronic waste as fine aggregate, J. Korea Inst. Struct. Maint. Insp. 22 (2) (2018) 90–97.
- [42] Korea Concrete Institute, Concrete Structure Design Code and Commentary, Korea Concrete Institute, Seoul, Republic of Korea, 2012.
 [43] CEB FIP Code, CEB-FIP Model Code, Design Code, Comite Euro International du
- [43] CEB_FIP Code, CEB-FIP Model Code, Design Code, Comite Euro International du Beton, Lausanne, 2010.
 [44] ACI 363-92, Report on High-Strength Concrete, American Concrete Institute,
- [45] Japan Society of Civil Engineers, Standard Specifications for Concrete
- [45] Japan Society of Civil Engineers, Standard Specifications for Concrete Structures, Concrete Committee of Japan Society of Civil Engineers, 2007.
- [46] T.C. Ling, C.S. Poon, Properties of architectural mortar prepared with recycled glass with difference particle sizes, Mater. Des. 32 (5) (2011) 2675–2684.